


2014

# PA EMS EDUCATION STANDARD OPERATING PROCEDURES



# Bureau of Emergency

# **Medical Services**

625 Forster St, Room 606 Harrisburg, PA 17120-0701 Phone: 717.787.8740

Fax: 717.772.0910

Ver. 5.11

06/06/2014



June 2014

Dear EMS Candidates and Certified EMS Personnel of All Levels,

Welcome to your Pennsylvania Emergency Medical Services Education Standard Operating Procedures!

The Standard Operating Procedures (SOP) are the result of the collaborative and cooperative efforts of the Pennsylvania Regional EMS Education Coordinators and the Pennsylvania Department of Health Bureau of Emergency Medical Services, and stem from the adoption of the *Emergency Medical Services Education Agenda for the Future: A Systems Approach*, in addition to the Pennsylvania Emergency Medical Services System Act of August 18, 2009, P.L. 308, No. 37 and its accompanying Regulations, Title 28-Health and Safety, Emergency Medical Services System and related documents.

Designed for use by individuals interested in EMS within the Commonwealth of Pennsylvania, from candidates pursuing initial basic level information, certified providers of EMS thru all levels including Prehospital EMS Physicians and EMS Instructors, along with accredited EMS Educational Institutes and Continuing Education Sponsors, Instructor-Trainers, and licensed EMS Agencies, all related enquiries should begin by contacting your Pennsylvania Regional EMS Council Office or the one that is closest to you for those out-of-state. Your EMS Education begins at your regional EMS council.

While the advent of new research, information, technology, and general knowledge has required us to change our thinking and approach to the provision of quality EMS education, we recognize the integral part that each of you play in the education, certification and accreditation process within your EMS system.

Finally, your continued support in the Emergency Medical Services System is critical to assure competent providers for the protection of residents and visitors to the Commonwealth of Pennsylvania well into the future.

Thank you for your valuable time and dedication. Be Safe!

Sincerely,

Richard L. Gibbons, Director

Ruhuel dehlber

Page 2 of 89 06/06/2014

# TABLE OF CONTENTS

EMS VEHICLE OPERATOR (EMSVO) CREDENTIALING	5
TRANSITION FROM AMBULANCE ATTENDANT (AA) TO EMERGENCY MEDICAL RESPONDER (EMR)	8
EMS BLS PROVIDER CERTIFICATION PROCESS	
EMS BLS PROVIDER PSYCHOMOTOR EXAM	13
PHRN CERTIFICATION PROCESS	16
PRE-HOSPITAL PHYSICIAN EXTENDER (PHPE) CERTIFICATION PROCESS	20
PRE HOSPITAL PHYSICIAN (PHP) CERTIFICATION PROCESS	24
EMS INSTRUCTOR CREDENTIALING	
COGNITIVE EXAM PROCESS	32
CREDIT FOR CONTINUING EDUCATION	35
EMS EDUCATIONAL INSTITUTE ACCREDITATION PROCESS	36
EMS EDUCATIONAL INSTITUTE OPERATION REQUIREMENTS	38
ENDORSEMENT OF COURSE OR EXAMINATION	43
INITIAL & CONTINUING EDUCATION REQUIREMENTS	45
LAPSE OF EMS REGISTRATION FOR ALL EMS PROVIDER LEVELS	47
RECIPROCITY	48
APPENDIX	51
PENNSYLVANIA REGIONAL EMERGENCY MEDICAL SERVICES COUNCILSER BOOKMARK NOT DEFINED.	ROR!
BUCKS COUNTY EMERGENCY HEALTH SERVICES ERROR! BOOKMARK NOT DEF	INED.
CHESTER COUNTY EMS COUNCIL Error! Bookmark not def	INED.
DELAWARE COUNTY EHS COUNCIL, INC ERROR! BOOKMARK NOT DEF	INED.
EASTERN PA EMS COUNCIL, INC ERROR! BOOKMARK NOT DEF	INED.

Page 3 of 89 06/06/2014

EHS FEDERATION, INC.	ERROR! BOOKMARK NOT DEFINED.
EMERGENCY MEDICAL SERVICE INSTITUTE	ERROR! BOOKMARK NOT DEFINED.
EMMCO EAST, INC	ERROR! BOOKMARK NOT DEFINED.
EMMCO WEST, INC.	ERROR! BOOKMARK NOT DEFINED.
EMERGENCY MEDICAL SERVICES OF NORTHE BOOKMARK NOT DEFINED.	EASTERN PA, INCERROR!
LTS EMS COUNCIL	ERROR! BOOKMARK NOT DEFINED.
MONTGOMERY COUNTY EMERGENCY	ERROR! BOOKMARK NOT DEFINED.
PHILADELPHIA EMS COUNCIL	ERROR! BOOKMARK NOT DEFINED.
SEVEN MOUNTAINS EMS COUNCIL, INC	ERROR! BOOKMARK NOT DEFINED.
SOUTHERN ALLEGHENIES EMS COUNCIL, INC	ERROR! BOOKMARK NOT DEFINED.
SUSQUEHANNA EHS COUNCIL, INC	ERROR! BOOKMARK NOT DEFINED.
STUDENT APPLICATION INSTRUCTIONS	55
NATIONAL REGISTRY SUBMISSIONS QUEUE	57
REGIONAL EMS OFFICE STUDENT APPLICATION PRO	OCESSING62
EMS PROVIDER CERTIFICATION APPLICATION	66
FAQS FOR EMS PROVIDER CERTIFICATION APPLICA	TION73
CERTIFICATION RETEST MATRIX	74
PA RECOGNIZED UPDATES & TRANSITIONS	75
SUPPLIES AND EQUIPMENT INSPECTION FORM	78
COGNITIVE EXAMINATION SELECTION EF	RROR! BOOKMARK NOT DEFINED.

Page 4 of 89 06/06/2014

# EMS VEHICLE OPERATOR (EMSVO) CREDENTIALING

#### **Provider requirements:**

Documented proof of completion of a Pennsylvania Department of Health approved Emergency
Vehicle Operator Course (EVOC) (Refer to EMSVO matrix in appendix)
<ul> <li>Copy of original course completion certificate OR</li> </ul>
o Recorded on Provider Continuing Education Record in Pennsylvania Emergency Medical
Services Registry System (EMSRS) OR
<ul> <li>EMS Education Institute Course Roster OR</li> </ul>
<ul> <li>Approved EMS Agency Licensing Application Personnel Roster</li> </ul>
Completed EMS Provider certification application (Available from regional EMS council in a
fillable pdf) (Section A and C)
Completion of Student Application located at https://ems.health.state.pa.us/emsportal
Must be 18 years of age or older
Current driver's license
Not be addicted to alcohol or drugs
Free from physical or mental defects or disease that may impair the person's ability to drive a
ground EMS vehicle
Not been convicted within the last 4 years prior to the date of application of driving under the
influence of drugs or alcohol
Not been convicted within the last 2 years prior to the date of application been convicted of
reckless driving or had a driver's license suspended due to use of drugs or alcohol or a moving
traffic violation

#### **Regional EMS Council Only**

Upon receipt and verification of forms for an existing practitioner:

- a. Log in to the EMSRS
- b. Search candidate
- c. Click on certification number to open the record
- d. "Check" EMSVO box
- e. Click on "notes" tab
  - i. Enter the date, "verified EMSVO credentials", issue date, expiration date (Issue and Expiration dates will fall into the same quarters as EMS Practitioners) and your initials

**NOTE:** Issue and Expiration date IS NOT required to be documented in the notes section for EMS Providers being that the EMSVO issue and expiration date coincide with the PA EMS certification.

- f. Click "General Information" tab
  - i. Click save profile

**NOTE:** Practitioners with the EMSVO endorsement will not be required to have wallet cards printed until the next certification period.

Page 5 of 89 06/06/2014

- g. Print and mail:
  - i. Wallet Card

Upon receipt and verification of forms for a non-practitioner:

- a. Log in to the EMSRS
- b. Click on "Continuing Education Record/EMS Registry System (EMSRS)
- c. Click on "Approve Student Apps"
- d. Click on the name to open the application
- e. Ensure the information is correct

**NOTE:** Any applicant that has a Social Security Number prefix greater than "750" MUST be processed by BEMS. Any applicant that does not have a Social Security number and has the required documentation as noted on the EMS PROVIDER CERTIFICATION APPLICATION you will enter the following for the Social Security Number 999-03(Two Digit region code)-four digit chronological tracking number.

- f. Level selected will be "Rescue"
- g. Change the Certification class number from "EMSVO" to class number 14 (2 digit year)-39-003 (Three digit Region Code)

**NOTE:** This code will NOT produce a certification number, card or certificate. The code will place the EMSVO into a view status.

- h. Click "Approve"
- i. Click "Practitioner Search"
- j. Enter Practitioner name
- k. Search candidate
- 1. Click on "View" to open the record
- m. Change the level from RESCUE to EMSVO
- n. Click on "notes" tab
- o. Enter the date, "verified EMSVO credentials" and your initials
- p. Click "General Information" tab
- q. Click save profile

**NOTE:** Currently you will not be able to print certificates or wallet cards for the stand alone EMSVO. Practitioners with the EMSVO endorsement will not be required to have wallet cards printed until the next certification period.

- r. Print and mail:
  - i. Wallet Card

**NOTE**: A person who drove an ambulance or squad vehicle prior to April 10, 2014, and who satisfies the certification requirements, may serve as an EMSVO until **July 9, 2014**, without having to secure a certification as an EMSVO. (List of approved Courses in appendix???)

Page 6 of 89 06/06/2014

Reference: EMS Systems Act Section 1023.22

Page 7 of 89 06/06/2014

# TRANSITION FROM AMBULANCE ATTENDANT (AA) TO EMERGENCY MEDICAL RESPONDER (EMR)

#### Note: this is a one-time transition

Completion of Student Application located at <a href="https://ems.health.state.pa.us/emsportal">https://ems.health.state.pa.us/emsportal</a> (See
Enclosure)
Completion of EMS Provider Certification Application
Proof of meeting ambulance attendant course requirements
Proof of current CPR certification as defined by current EMS Information Bulletin
Provide government issued photo ID for proof of identity
Regional Council Use reviews and verifies all documents provided

#### **Applicant Process:**

- Log into the EMS Portal Using the User ID and Password provided by PA Regional EMS Council
  - Click on "New Student Application"
  - Complete form down to "Certification Course Code"
    - Enter AA for your certification course code
  - Click Submit

**NOTE:** If you receive an error message, disregard the error message. The system will send the application to the Regional Council.

• Log off the EMS Registry system

#### NOTE: DO NOT attempt to change the profile information for this log in.

#### **Regional EMS Council Process:**

**Note**: See Appendix for Codes; EMR reciprocity code will automatically give applicant a 3 year expiration date, which <u>MUST</u> be changed to match current recognized certification expiration date. Continuing Education requirements will be prorated for that certification period. The system will NOT automatically adjust the prorated continuing education hours. The regional Council staff may utilize the large conference data spread sheet to input or upload the prorated hours.

Clinical Patient Care	Other
12 hours per certification period	4 hours per certification period
4 hours per year	2 hours per year
2 hours per 6 (six) month	1 hour per 6 (six) month

Page 8 of 89 06/06/2014

• If the candidate has not completed the online student application the application may be completed in the EMRS by selecting "Add New EMS Practitioner" under the "EMS Practitioner" tab

**Note**: See appendix for codes

- Log into EMSR
- Click on "Continuing Education Record/EMS Registry System (EMSRS)
- Click on Approve Student Apps
- Click on Practitioners name to open the application
- Change the Certification class number from "AA" to class number 14 (2 digit year)-13 (Two digit Level Code)-003 (Three digit Region Code)
- Click on approve
- Click on Return to Student Submitted App Queue
- Click on home
- Click on certification by endorsement
- Select individual's name that is listed
  - Fix any spelling or spacing errors in name and address
  - Enter email address
  - Check certification by endorsement under certifications tab
  - Enter the authorization date
  - Enter the CPR expiration date
  - Click on "notes" tab
  - Enter the date, "AA ELIGIBLE COURSE NAME", expiration date on card and your initials
  - Click save profile
- Click in check box under remove
- Click remove to delete the record from the endorsement queue
  - Individual will show up in the output queue
  - Delete certification materials from output queue
- Click Home
- Look practitioner up in EMSRS
- Change the expiration date to match the expiration date on the eligible course certification card.
- Click on "notes" tab
- Enter the date, AA to "EMR TRANSITION" and initials or user ID
- Click save profile
- Return to Practitioner Record
- Click Certification tab
- Click "Print Certification Materials" to add new certification materials into the output queue
- From the "Queue Summary" page;
  - Print certificates

Page 9 of 89 06/06/2014

- Print letters
- Print wallet cards

Reference: EMS Systems Act Section 1023.33

Page 10 of 89 06/06/2014

## EMS BLS PROVIDER CERTIFICATION PROCESS

Re	quii	rements of the student to be validated by Regional EMS Council:
	Complete required forms	
	0	EMS Provider Certification application
	0	Student Application located at <a href="https://ems.health.state.pa.us/emsportal">https://ems.health.state.pa.us/emsportal</a> (See Appendix for instructions)
	0	Certificate of Eligibility
	0	Memorandum of Agreement and Assumption of Risk
	0	Accommodation Request Form (if applicable)
	Pro	ovide government issued photo ID for proof of age and identity
	0	Must be 16 years of age or older for an EMR/EMT
	Pro	oof of current CPR certification as defined by current EMS Bulletin (may be taken during class)
	Su	ccessful completion of a recommended acceptable ICS/NIMS course (See matrix)
	Su	ccessful completion of a recommended acceptable Hazardous Materials course (See matrix)
	Co	mpletion of at least 10 patient contacts during course (if required)
		ccessful completion of required EMS Provider Certification course through PA Accredited EMS ucational Institute
	Su	ccessful completion of the certification process;
	0	Psychomotor Exam (practical)
	0	Cognitive Exam (written)
ъ.	. • .	LEMC C
		nal EMS Council Process:
		registration
	og	into EMSRS
	Cli	ck on Continuing Education Record/EMSRS
	Cli	ck on Approve Student Apps

**NOTE:** If the student already has a record in the EMSRS do not approve the application at this time, Contact BEMS via e-mail or telephone for assistance.

- o Click on Practitioners name to open the record
- o Fix any spelling or spacing errors in name and address
- Enter email address
- O Change the Certification class code from (AA, EMSVO, PHRN, EMT etc.) to the appropriate Certification Class number (2 digit year, 2 digit level, 3 digit class or region code)

Page 11 of 89 06/06/2014

- Click on approve
- ☐ Click on Return to Student Submitted App Queue
- ☐ Print Class Report/Roster
  - o Click on "reports"
  - o Click on "Certification Class Reports"
  - Select certification class number
    - From here you can print the attendance roster, psychomotor exam roster, sign-in sheets and student roster.

#### **NOTE:** (See Appendix)

- 1. Applicant must take initial certification examination within one (1) year after completing required education course.
- 2. Applicant that fails the practical (psychomotor) skills certification three (3) times must successfully complete a "hands-on" remedial course approved by the Department or repeat the EMS provider training program in its entirety.
- 3. Applicant that fails written (cognitive) exam three (3) times must successfully complete a refresher course approved by the department or repeat the EMS provider training program in its entirety.
- 4. Applicant that fails certification exam six (6) times or doesn't pass required exams within two (2) years of training program completion date will not receive credit for the exams previously passed and will be required to repeat the education and exam process.

Page 12 of 89 06/06/2014

#### EMS BLS PROVIDER PSYCHOMOTOR EXAM

Pre-requisite: All requirements of the EMS BLS provider certification process up to the psychomotor exam

- Candidate schedules themself to attend psychomotor exam at testing site through a Regional EMS Council
  - a) Exam dates are available on each Regional EMS Council's websites or at <a href="https://ems.health.state.pa.us/emsportal">https://ems.health.state.pa.us/emsportal</a> by clicking on Pearson Vue Testing
- 2) Candidates arrive at testing site at appointed time
  - a) Must have government issued ID for proof of identity
- 3) Completion of required paperwork
  - a) Post course questionnaire

**Note:** If criminal history status has changed student must complete an EMS Provider Certification application and is **NOT** eligible to test until this is processed

- b) Candidate's Statement
- c) Psychomotor Exam Results Form (candidate information)

#### **Regional EMS Council Process**

**NOTE:** Examination failures and retests will be recorded in the candidates EMSRS record in the following format; Enter Date, Skill station failed, retest passed, number of attempts, Region, test site and your initials

# Prior to exam day □ Coordinate exam site logistics □ Advertise exam dates on website □ Confirm candidate's eligibility to participate in exam ○ Met all program requirements as validated by the EMS Educational Institute ○ Meets the minimum age requirement for the certification ○ Criminal History has been cleared by the Department □ Schedule skill examiners and actors to staff the exam □ Prepare skill examiner's packets with specific skill's station information □ Prepare testing equipment Exam day □ Establish skill testing stations

Secure private room for State EMS official or approved agent

Page 13 of 89 06/06/2014

Provide student with test site ID (if applicable) after government issued ID is verified
Provide the skill examiner orientation per the most current Psychomotor Examination Users Guide
Provide the candidate's orientation per the most current Psychomotor Examination Users Guide
State EMS official or approved agent ensures moulage is appropriate for patient actors per the scenario
Begin routing candidates
If a candidate would have a complaint follow the Quality Assurance process per the most current Psychomotor Examination Users Guide
Skill examiner's totals the points on the skill sheets
Skill examiner documents critical criteria checked on skill sheets
State EMS Official or approved agent reviews skill sheets for accuracy and verify points to determine "pass" or "fail" per the most current Psychomotor Examination Users Guide
State EMS Official or approved agent will transcribe the results on the Psychomotor Exam Results form
State EMS Official or approved agent will provide verbal results and the Psychomotor Exam Results form to candidate only reporting "pass" or "fail" in a private area. Do not provide the specific reason for failure and document results in EMSRS on notes tab.
State EMS Official or approved agent will advise candidate that they must present their signed Psychomotor Results Form for entry into retest.
State EMS Official or approved agent will provide candidate with instructions for NREMT Cognitive Exam process if not previously provided.
Collect the candidate's test site ID tags and dismiss them from the testing site
Collect skill evaluator's packets ensuring all confidential materials are returned
Collect equipment and return testing site to order

### **Re-tests (if applicable)**

#### **EMR**

- a) Unsuccessful in two or less stations, re-test will only be on the skills not passed (can be same day re-test at the decision of the exam coordinator)
- b) Unsuccessful in three or more stations, re-test will be all five (5) stations (cannot be same day re-test)

#### **EMT**

- a) Unsuccessful in three or less stations, re-test will only be on the skills not passed (can be same day re-test at the decision of the exam coordinator)
- b) Unsuccessful in four or more stations, re-test will be all seven (7) stations (cannot be same day retest)
- 2) Candidates must complete all of the required re-tests on the same date

Page 14 of 89 06/06/2014

- 3) Candidates should be informed that an unsuccessful retest #2 (3<sup>rd</sup> examination attempt) constitutes as complete failure of the exam, requiring a complete re-test of the entire exam after receiving remediation
- 4) Candidates should not be re-tested by the same skills examiner for the same skill they were unsuccessful in on a same day retest
- 5) Follow same testing process as above
- 6) Examination failures will be recorded in EMSRS record
  - a) Enter Date, Skill station failed, number of attempts, Region, test site and your initials

**NOTE:** PA Regional EMS Council staff will enter examination results for each candidate into the PA EMS Registry System practitioner record under the notes tab within 3 business days.

Reference: Psychomotor Examination Users Guide November 2011

Page 15 of 89 06/06/2014

#### PHRN CERTIFICATION PROCESS

#### Requirements for the Prehospital RN to apply for PA certification:

Nursing License. http://www.licensepa.state.pa.us/.

the initial request of application. ☐ Complete an Emergency Medical Services Provider Certification Application. The applicant will complete the on-line student application at https://ems.health.state.pa.us/emsportal/. Contact the regional EMS Council for the username and password. Instructions are provided in the Appendix. Provide the following information/documents to the regional EMS council: Current ACLS certification card o Proof of current CPR certification as defined by the current PA DOH BEMS Information Bulletin o Government issued photo ID for proof of age o Copy of Pennsylvania Registered Nursing License with the State Board of Medicine or the State Board of Osteopathic Medicine. o PA EMS certification card ( if applicable ) **Regional Council Process Initial Registration** 

**NOTE**: If you are a member of the armed forces, please inform the regional EMS council of this during

Verify that the practitioner has an active EMS certification (if applicable).
If the applicant is not already a currently certified Pennsylvania EMS provider, send a letter to
the applicant stating that the documentation requirements have been met and the applicant should
contact the Regional EMS council when they are ready to complete the psychomotor exam.

☐ License search via the PA Department of State website to verify Pennsylvania Registered

- ☐ If the candidate is a currently certified Pennsylvania EMS provider and all documentation requirements have been met, send a letter to the applicant stating the applicant is eligible for the NREMT Assessment – Paramedic cognitive exam. The letter should include directions on how to register with the NREMT prior to testing at the Pearson Vue Testing Center. Registration is through the http://nremt.org and http://www.pearsonvue.com/.
- ☐ If the applicant is a current Pennsylvania Paramedic and all documentation submitted is complete and correct, the applicant can be credentialed in the PA EMS Registry System without taking the exam(s).
- ☐ If the applicant is not a currently certified EMS provider in Pennsylvania, the applicant will need to register for BLS Psychomotor exam. The regional EMS council will schedule the PHRN applicant for the exam and provide the exam location, exam time, and specific directions as necessary.

Page 16 of 89 06/06/2014

- The PHRN applicant must complete the following skills successfully to complete the PHRN skills exam. The rules for EMT certification currently in place in Pennsylvania will apply with PHRN skills testing as well.
  - Patient Assessment Trauma
  - Patient Assessment Medical
  - Oxygen administration via NRB
  - Bag Valve mask Ventilation
  - Cardiac Arrest Management AED
  - Supine Immobilization
  - Random BLS skill

NOTE: The above requirements could change to be consistent with Current NREMT and Pennsylvania DOH-BEMS testing policies.

If the applicant successfully completes the BLS psychomotor exam, the regional EMS council
will mail and/or e-mail a letter to the applicant stating that they are now eligible for the NREMT
Assessment-Paramedic cognitive exam. The letter will include directions on how to register with
the NREMT for this exam. The applicant will be advised to contact the regional EMS council
when they are ready to sit for the NREMT Assessment—Paramedic exam.
Authorization to test will only be recommended after all documents have been submitted and the
psychomotor exam has been successfully completed.
The regional EMS council will receive results from the NREMT Assessment-Paramedic
cognitive exam. Upon successful completion, the proper code will be applied to the on-line
student app (found in the NR Submission queue) prior to submission. The code will start with
the last (2) digits of the calendar year, followed by code (40), and finished with a (3) digit code
that represents the region. (Example Southern Alleghenies is PA Region 09, 3 digit code would
be 009)

**NOTE:** When the student application is approved the record will appear in the endorsement queue. **DO not endorse the PHRN certification** until the examination results have appeared in the National Registry Submissions queue.

#### **Processing Student Application**

• If the candidate has not completed the online student application the application may be completed in the EMRS by selecting "Add New EMS Practitioner" under the "EMS Practitioner" tab

**Note**: See appendix for codes

- Log into EMSRS
  - Click on "Continuing Education Record/EMS Registry System (EMSRS)
  - Click on Approve Student Apps
  - Click on Practitioners name to open the application
  - Change the Certification class number from "PHRN" to class number 14 (2 digit year)-40-003 (Three digit Region Code)

• Click on approve

Page 17 of 89 06/06/2014

**NOTE:** When the application is approved the record will appear in the endorsement queue. **DO not endorse the PHRN certification** until the examination results have appeared in the National Registry Submissions queue.

- Click on Return to Student Submitted App Queue
- Click on home
- Click on certification by endorsement
- Select individual's name that is listed
  - Fix any spelling or spacing errors in name and address
  - Enter email address
  - Check certification by endorsement under certifications tab
  - Enter the authorization date
  - Enter the CPR expiration date
  - Click save profile
- Click in check box under remove
- Click remove to delete the record from the endorsement queue
  - Individual will show up in the output queue
  - Delete certification materials from output queue
- Click Home
- From the "Queue Summary" page;
  - Print certificates
  - Print letters
  - Print wallet cards

#### **Printing Certification**

- Log into the PA EMS Registry System.
- Click Continuing Education Record/EMS Registry System.
- Click National Registry Submissions.
- Assure that the Applicant has passed. If Applicant failed see note below and continue to process the record

**NOTE:** Examination failures will be recorded in the candidates EMSRS record in the following format; Enter Date, Exam type (Cognitive or Psychomotor), number of attempts, Region, test site and your initials

- Review ALL demographic information to assure the data is correct, using the EMS Provider Certification Application as a resource.
- Assure that the code for the Certification Class number is the correct format and Code (year-code for PHRN-code for Region) (example 14-40-009).
- Click Approve.

Page 18 of 89 06/06/2014

- Check the Print Queue to assure that the record is present.
  - Verify the issue and expiration dates are correct
- Print and send the certification card and/or certificate and letter to the Provider.
  - o Send 1 patch for initial
  - o No patches for re-registration

Page 19 of 89 06/06/2014

# PREHOSPITAL PHYSICIAN EXTENDER (PHPE) CERTIFICATION PROCESS

NOTE: The electronic process for this certification level is still in test and is not ready for deployment in the EMSRS (EMS REGISTRY) PA DOH BEMS will notify upon deployment.

Requirements for the Physician Assistant to apply for PA EMS certification:

NOTE: If you are a member of the armed forces, please inform the regional EMS council during your initial contact.

·ui	contact.
	Complete an EMS Provider certification application.
	Complete the on-line student application <a href="https://ems.health.state.pa.us/emsportal">https://ems.health.state.pa.us/emsportal</a>
	Regional EMS council will provide you the username and password. Instructors are provided in
	Appendix.
	Provide the following information/documents to the regional EMS council:

- Current ACLS certification
- Proof of current CPR certification as defined by the current PA DOH BEMS Information Bulletin
- Government issued photo Identification for proof of age
- Copy of Pennsylvania Physician Assistant License with the State Board of Medicine or the State Board of Osteopathic Medicine
- o PA EMS certification card (if applicable)

#### **Applicant Process:**

- Log into the EMS Portal Using the User ID and Password provided by PA Regional EMS Council
  - Click on "New Student Application"
  - Complete form down to "Certification Course Code"
    - Enter PHPE for your certification course code
  - Click Submit

**NOTE:** If you receive an error message, disregard the error message. The system will send the application to the Regional Council.

• Log off the EMS Registry system

NOTE: DO NOT attempt to change the profile information for this log in.

## 

Page 20 of 89 06/06/2014

If the PHPE applicant is not already a currently certified PA EMS provider, send a letter to the applicant that states that the documentation requirements have been met and the applicant should
contact the regional EMS council when they are ready to complete the BLS Psychomotor exam.
If the candidate is a currently certified PA EMS provider (EMR, EMT or AEMT), and all
documentation requirements have been met, send a letter and/or e-mail to the applicant stating
the applicant is eligible for the NREMT assessment – paramedic cognitive exam. The letter
should include directions on how to register with the NREMT prior to testing at the Pearson Vue
testing Center. The applicant will need to go to the following websites <a href="http://nremt.org">http://nremt.org</a> and
http://www.pearsonvue.com/.
If the applicant is a current Pennsylvania paramedic, and all documentation submitted is
complete and correct, the applicant can be credentialed in the PA EMS Registry System without
taking the exam(s).
If the applicant is not a currently certified EMS provider in Pennsylvania, the PHPE applicant
will need to register for the BLS Psychomotor exam.
The regional EMS council will schedule the applicant for the psychomotor exam and provide the
exam location, exam time, and specific directions as necessary.
o The PHPE applicant must complete the following skills successfully to complete the
PHPE skills exam. The rules for EMT certification currently in place in Pennsylvania
will apply with PHPE skills testing as well.
<ul><li>Patient assessment – Trauma</li></ul>
<ul> <li>Patient assessment – Medical</li> </ul>
<ul> <li>Oxygen administration via NRB</li> </ul>
<ul> <li>Bag Valve mask Ventilation</li> </ul>
<ul> <li>Cardiac Arrest Management – AED</li> </ul>
<ul> <li>Supine Immobilization</li> </ul>
<ul> <li>Random BLS skill</li> </ul>
NOTE: The above requirements could change to be consistent with current NREMT and
Pennsylvania DOH-BEMS testing policies.
If the applicant successfully completes the BLS psychomotor exam, send a letter to the applicant
stating they are now eligible for the NREMT Assessment-Paramedic cognitive exam. The letter
will include directions on how to register with the NREMT for this exam. Advise them to
contact the regional EMS council when they are ready to take the NREMT Assessment—
Paramedic exam.
Authorization to test will only be recommended after all documents have been submitted and the
psychomotor exam has been successfully completed.
The regional EMS council will receive results from the NREMT Assessment-Paramedic
 cognitive exam. Upon successful completion, the proper code will be applied to the on-line
student application (found in the NR Submission queue) prior to submission. The code will start
with the last (2) digits of the calendar year, followed by code (66), and finished with a (3) digit
code that represents the region. (Example Southern Alleghenies is PA Region 09, 3 digit code
code that represents the region. (Example southern Anegheines is 1 A Region 03, 3 tight code

Page 21 of 89 06/06/2014

would be 009)

**NOTE:** When the student application is approved the record will appear in the in the EMSRS with a PHPE certification. **You must change the issue and expiration dates to 01/01/1900 DO not print certification materials** until the examination results have appeared in the National Registry Submissions queue.

#### **Processing Student Application**

• If the candidate has not completed the online student application the application may be completed in the EMRS by selecting "Add New EMS Practitioner" under the "EMS Practitioner" tab

**Note**: See appendix for codes

- Log into EMSR
  - Click on "Continuing Education Record/EMS Registry System (EMSRS)
  - Click on Approve Student Apps
  - Click on Practitioners name to open the application
  - Change the Certification class number from "PHPE" to class number 14 (2 digit year)-66-003 (Three digit Region Code)
  - Click on approve

When the student application is approved the record will appear in the in the EMSRS with a PHPE certification. You must change the issue and expiration dates to 01/01/1900 DO not print certification materials until the examination results have appeared in the National Registry Submissions queue.

- Click on Return to Student Submitted App Queue
- Click on home
- Look practitioner up in EMSRS
- Click on certification number to open the Practitioner Record
- Click Certification tab
- Click "Print Certification Materials" to add certification materials into the output queue
- From the "Queue Summary" page;
  - Print certificates
  - Print letters
  - Print wallet cards

#### **Printing Certification**

- Log into the PA EMS Registry System.
- Click Continuing Education Record/EMS Registry System.
- Click National Registry Submissions.
- Assure that the Applicant has passed. If Applicant failed see note below and continue to process
  the record

Page 22 of 89 06/06/2014

**NOTE:** Examination failures will be recorded in the candidates EMSRS record in the following format; Enter Date, Exam type (Cognitive or Psychomotor), number of attempts, Region, test site and your initials

- Review ALL demographic information to assure the data is correct, using the EMS Provider Certification Application as a resource.
- Assure that the code for the Certification Class number is the correct format and Code (year-code for PHPE-code for Region) (example 14-66-009).
- Click Approve.
- Check the Print Queue to assure that the record is present.
  - Verify the issue and expiration dates are correct
- Print and send the certification card and/or certificate and letter to the Provider.
  - o Send 1 patch for initial
  - No patches for re-registration

Page 23 of 89 06/06/2014

## PREHOSPITAL PHYSICIAN (PHP) CERTIFICATION PROCESS

Requirements of the Prehospital Physician to apply for PA certification:

**NOTE:** If you are a member of the armed forces, please inform the regional EMS council during your initial contact

- ☐ Complete an EMS Provider Certification application.
- ☐ Complete the on-line student application at <a href="https://ems.health.state.pa.us/emsportal">https://ems.health.state.pa.us/emsportal</a>
  - Regional EMS Council will provide you the username and password. Instructions are provided in the Appendix.
  - Provide the following information/documents to the regional EMS council:
    - Proof of current CPR certification as defined by the current PA DOH BEMS Information Bulletin
    - o Government issued photo ID for proof of age
    - o PA EMS certification card ( if applicable )
- □ Proof of successful completion of one of the following (MUST show license, diploma, certificates and/or transcripts).
  - Residency program in emergency medicine accredited by a residency program accrediting body recognized by the State Board of Medicine or the State Board of Osteopathic Medicine.
    - The first year of a residency program that satisfies the requirements in subparagraph (i) and the ACLS course, the ATLS course, the APLS or PALS course or, for each of these courses, a course that the Department determines meets or exceeds the requirements of the course.
    - A residency program in anesthesia, general surgery, internal medicine or family medicine, by a residency program accrediting body recognized by the State Board of Medicine or the State Board of Osteopathic Medicine, and the ACLS course, the ATLS course, the APLS or PALS course or, for each of these courses, a course that the Department determines meets or exceeds the requirements of the course.
- ☐ If not currently certified as an EMS provider, you must successfully complete the BLS psychomotor exam.

#### **Applicant Process:**

- Log into the EMS Portal Using the User ID and Password provided by PA Regional EMS Council
  - Click on "New Student Application"
  - Complete form down to "Certification Course Code"
    - Enter PHP for your certification course code
  - Click Submit

**NOTE:** If you receive an error message, disregard the error message. The system will send the application to the Regional Council.

• Log off the EMS Registry system

NOTE: DO NOT attempt to change the profile information for this log in.

Page 24 of 89 06/06/2014

#### **Regional Council Process**

#### **Initial registration**

- Verify the practitioner has an active EMS certification (if applicable).
- Verify the practitioner has passed a psychomotor examination prescribed by the Department for PHP or served as a prehospital health professional physician prior to October 12, 2013.
- License Search via the PA Department of State website to verify Physician (MD/DO) License. http://www.licensepa.state.pa.us/
- ☐ If the applicant is not already a currently certified PA EMS provider, send a letter to the applicant that states that the documentation requirements have been met and that the applicant should contact the regional EMS council when they are ready to complete the BLS Psychomotor exam.
  - The PHP applicant must complete the following skills successfully to complete the PHP skills exam. The rules for EMT certification currently in place in Pennsylvania will apply with PHP skills testing as well.
    - Patient assessment Trauma
    - Patient assessment Medical
    - Oxygen administration via NRB
    - Bag Valve mask Ventilation
    - Cardiac Arrest Management AED
    - Supine Immobilization
    - Random BLS skill

NOTE: The above requirements could change to be consistent with Current NREMT and Pennsylvania DOH-BEMS testing policies.

- ☐ If the applicant successfully completes the BLS psychomotor exam, send a letter to the applicant.
- □ Upon successful completion, the proper code will be applied to the on-line student application prior to submission. The code will start with the last (2) digits of the calendar year, followed by code (46 for HP Physician), and finished with a (3) digit code that represents the region. (Example: Southern Alleghenies is PA Region 09, 3 digit code would be 009)

#### **Printing certification:**

- Log into the PA EMS Registry.
- Click Continuing Education Record/EMS Registry System.
- Click Approve Student Apps.
- Select the Student App for the name of the PHP Applicant.
- Review ALL demographic information to assure the data is correct, using the EMS Provider Certification Application as a resource.
- Assure that the code for the Certification Class number is the correct format and Code (year-code for PHP-code for Region) (example 14-46-009).
- Click Approve.
- Check the Print Queue to assure that the record is present.

Page 25 of 89 06/06/2014

- Print and send the certification card and/or certificate and letter to the Provider
  - o Send 1 patch for initial
  - o No Patches for re-registration

Page 26 of 89 06/06/2014

## MEDICAL COMMAND PHYSICIAN CERTIFICATION PROCESS

-	ements of the Medical Command Physician to apply for PA certification:  If you are a member of the armed forces, please inform the regional EMS council during your
initial c	contact
	Complete an EMS Provider Certification application.
	Complete the on-line student application at <a href="https://ems.health.state.pa.us/emsportal">https://ems.health.state.pa.us/emsportal</a>
	<ul> <li>Regional EMS Council will provide you the username and password. Instructions are provided in Appendix.</li> </ul>
	Provide the following information/documents to the regional EMS council:
	<ul> <li>Proof of current CPR certification as defined by the current PA DOH BEMS Information Bulletin</li> </ul>
	o PA EMS certification card ( if applicable )
	Proof of successful completion of one of the following (MUST show license, diploma, certificates and/or transcripts).
	To qualify and continue to function as a medical command physician, an individual shall be serving as a medical command physician immediately prior to February 16, 2010, or o Be a physician.
	<ul> <li>Have successfully completed a residency program in emergency medicine accredited by a residency program accrediting body recognized by the State Board of Medicine or the State Board of Osteopathic Medicine.</li> <li>Have had an emergency medicine practice in another jurisdiction and establish to the Department that the physician has a combination of training, education and emergency medicine practice that makes the physician qualified to serve as a medical command physician</li> </ul>
	Have successfully completed or taught the ACLS course within the preceding 2 years and have completed or taught the ATLS course and either an APLS or PALS course or other program determined by the Department to meet or exceed the standards of these programs
	<ul> <li>Have an arrangement with the medical command facility to serve as a medical command physician for that facility after receiving certification as a medical command physician</li> <li>Be practicing as an emergency medicine physician, be participating as a resident in a second or subsequent year in an emergency medicine residency program accredited by an accrediting body recognized by the State Board of Medicine or the State Board of Osteopathic Medicine or have had at least 3 years of experience as a full-time emergency medicine physician</li> </ul>
	Have a current Drug Enforcement Agency (DEA) number or be an emergency medicine resident in an emergency medicine residency program accredited by an accrediting body recognized by the State Board of Medicine or the State Board of Osteopathic Medicine who is authorized to use a hospital's DEA number for practice within the emergency medicine residency program.
	Have successfully completed the medical command course located at <a href="www.paprepared.net">www.paprepared.net</a>
NOTE	: Before the applicant can register at <a href="www.paprepared.net">www.paprepared.net</a> they must be entered in the EMSRS

Page 27 of 89 06/06/2014

using the Prehospital Physician code 46 (2 digit year, 46, 3 digit region code) you will have to change

the pra	actitioner level in the EMSRS practitioner record from PreHospital Physician to Medical
Comm	and Physician.
	If not currently certified as an EMS provider, you must successfully complete the BLS psychomotor exam. ( for PHP yes NOT for MC Physician)

#### **Applicant Process:**

- Log into the EMS Portal Using the User ID and Password provided by PA Regional EMS Council
  - Click on "New Student Application"
  - Select Level Pre-Hospital Physician.
  - Complete form down to "Certification Class Number"
    - Enter MED CMD for your Certification Class Number
  - Click Submit

**NOTE:** If you receive an error message, disregard the error message. The system will send the application to the Regional Council.

• Log off the EMS Registry system

NOTE: DO NOT attempt to change the profile information for this log in.

#### **Regional Council Process**

#### **Initial registration**

License Search via the PA Department of State website to verify Physician (MD/DO) License.

#### http://www.licensepa.state.pa.us/

□ Upon successful completion, the proper code will be applied to the on-line student application prior to submission. The code will start with the last (2) digits of the calendar year, followed by code (46 for HP Physician), and finished with a (3) digit code that represents the region. (Example: Southern Alleghenies is PA Region 09, 3 digit code would be 009)

#### **Medical Command Certification Processing:**

Note: Search for applicant prior to approving student application (they may already be in system)

- Log into the PA EMS Registry.
- Click Continuing Education Record/EMS Registry System.
- Click on Approved Student Apps.
- Click on name of applicant to open application
- Review ALL demographic information to assure the data is correct, using the EMS
- Change the CERTIFICATION CLASS NUMBER from MED CMD to (2 digit year-46- 3 digit region code) (example 14-46-009).

Page 28 of 89 06/06/2014

**NOTE:** Pre Hospital Physician Level will be changed after processing application in the EMSRS

- Click Approve.
- Search Practitioner
- Click Certification Number on open record

**NOTE:** You will have to change the practitioner level in the EMSRS practitioner record from PreHospital Physician to Medical Command Physician (MC Physician).

- Change Certification Type to MC Physicians (enter in Notes why the change)
- Click Save Profile
- Go to Print Queue
- Choose wallet cards
   (Note Provider will still have Pre Hospital Physician).
- Print and send the certification card and/or certificate and letter to the Provider

Page **29** of **89 06/06/2014** 

#### EMS INSTRUCTOR CREDENTIALING

#### **Initial**

- Documents required:
  - o Completed EMS Provider Certification Application
  - o Government issued photo ID for proof of age
  - o Successful completion of one of the following:
    - EMS Instructor course approved by the Department (See PA RECOGNIZED UPDATES AND TRANSITIONS in the APPENDIX) OR:
    - Bachelor's degree in education OR;
    - Teacher's certification in education OR;
    - A Master's degree OR;
    - Doctorate
  - o Possess current certification as an EMT or higher
  - Possess at least 1 year experience in providing EMS at an EMT or higher EMS provider level
  - o Proof of current CPR certification as defined by the current EMS Information Bulletin
  - Has twenty (20) hours of instructional time monitored by an PA DOH EMS Instructor designated by an EMS Educational Institute's Administrative Director

**NOTE:** An EMS Educational Institute must submit a letter on letterhead indicating that the candidate has completed twenty (20) hours of monitored EMS instructional time and provide a favorable recommendation. The EMS Instructor should utilize the approved DOH monitoring forms (Appendix ) to provide feedback to the EMS Instructor Candidate.

#### **Triennial (3 Year) Re-Registration:**

- Candidate shall register 30 days prior to expiration of current registration
- Candidate shall:
  - Provide documentation through the EMS Educational Institute or Continuing Education Sponsor of sixty hours of EMS provider, continuing education or rescue courses.
     Documentation should include course number, date(s) taught, hours for each date, and topic. A completed course roster is acceptable documentation.
    - <u>NOTE:</u> EMS provider, continuing education, and rescue courses are considered to be any registered class.
  - o Be a current EMS provider at or above the EMT level
  - o Proof of current CPR certification as defined by the current EMS Information Bulletin
  - o Provide any other instructor requirements (e.g. Module I, II, III, IV)

#### **Re-entry:**

- Completed EMS Provider Certification Application
  - o Candidate shall:
    - Provide documentation through the EMS Educational Institute or Continuing Education Sponsor of completed instructional hours of lapsed registration periods missed. Documentation should include course number,

Page 30 of 89 06/06/2014

date(s) taught, hours for each date, and topic. A completed course roster is acceptable documentation.

- Be a current EMS provider at or above the EMT level
- Provide proof of current CPR certification as defined by the current EMS Information Bulletin
- OR candidate may repeat requirement for initial certification

#### **Regional EMS Council only**

- 1. Process:
  - a. Log in to the EMSRS
  - b. Search candidate
  - c. Click in to profile
  - d. Click "Instructor" tab
  - e. "Check" Instructor box
    - i. In the" Instructor Issue Date" enter today's date

**NOTE**: EMS Instructor certifications are valid for 3 (three) years. If a practitioner has a registration period that will expire prior to the instructor expiration date, the system will automatically give the practitioner an instructor certification expiration date that matches their registration expiration date.

- f. Click on "Notes" tab
  - i. Enter the following:
    - Date notation was made
    - "verified instructor credentials"
    - Entry person's initials
    - Regional EMS Council name
  - ii. A letter should be sent to EMS Providers at or above the EMT level indicating the new EMS Instructor expiration date. A note indicating this should be placed in the profile

**NOTE:** If the EMS Instructor at any level fails to meet EMS provider re-registration requirements the EMS Instructor certification is deemed expired. A new EMS provider certification card and letter should be issued removing EMS Instructor certification.

- g. Save profile
- h. Print and mail certification materials
  - i. Certification Letter
  - ii. Regional process letter (Appendix )
  - iii. Two rockers (for initial)

Page 31 of 89 06/06/2014

#### **COGNITIVE EXAM PROCESS**

#### **EMS Educational Institute Process:**

	Inform Educational	Institute to go to	www.nremt.org	to establish an account
--	--------------------	--------------------	---------------	-------------------------

#### **Student Process:**

Candidate will go to <a href="www.nremt.org">www.nremt.org</a> to create a profile and register, then schedule the date,
time and location for the cognitive exam at www.pearsonvue.com

**Note:** Applicants are responsible for all requirements, costs and fees associated with exam(s)

- □ New or Upgraded certification level when registering on <u>www.nremt.org</u>
  - o Select exam appropriate for the level of training completed.

Level of training completed	Level being sought	Initial Exam
EMR Student over 16	EMR	EMR Exam
EMT Student between 16 and 18	EMT	Assessment – EMT Exam
EMT Student over 18	EMT	EMT Exam
Advanced EMT Student	AEMT	Advanced EMT Exam
Paramedic Student	Paramedic	Paramedic Exam
PHRN Student	PHRN	Assessment – Paramedic
PHPE Student	PHPE	Assessment – Paramedic

**NOTE:** See Appendix for Cognitive (Written) Examination Selection for Lapsed Registration and/or additional examination attempts.

- □ Choose the level of exam that corresponds with the education you just completed (EMT student chooses EMT exam, current EMT student who completes the paramedic program chooses the paramedic exam) this will result (after successful completion of the exam) for the student/candidate to receive a NREMT certificate and a Pennsylvania certification at that level.
- ☐ Practitioners/Candidates eligible for NREMT Assessment examinations as prescribed below :
  - Lapsed (EXPIRED) Registration and attempting to regain their Pennsylvania certification

**NOTE:** Candidates with Lapsed PA EMS Certifications must fulfill all continuing education and Core requirements prior to registering for an ASSESSMENT Examination.

- o Between 16 and 18 years of age and seeking initial EMT Pennsylvania certification
- o PHRN or PHPE candidates attempting to gain this level of certification
  - When registering on <u>www.nremt.org</u>, you will choose the <u>ASSESSMENT</u> Exam option for the level you are seeking. Examples below
- o EXPIRED EMT must register for the ASSESSMENT-EMT exam

Page 32 of 89 06/06/2014

- For Reason to test, put re-licensure
- PHRN and PHPE candidates must register for the <u>ASSESSMENT-PARAMEDIC</u> exam
  - For Reason to test, put other
- o Paramedic (in the future) who fails to follow the continuing education and registration process must register for <u>ASSESSMENT-PARAMEDIC</u> exam.

Level of training completed	Level being sought	Exam
EMR Lapsed Registration	EMR	Assessment - EMR
EMT Student Between 16 & 18	EMT	Assessment - EMT
EMT Lapsed Registration	EMT	Assessment - EMT
Advanced EMT Lapsed Registration	AEMT	Assessment - AEMT
Paramedic Lapsed Registration	PA Paramedic Certification	Assessment - Paramedic
PHRN Student	PHRN	Assessment - Paramedic
PHRN Lapsed Registration	PHRN	Assessment - Paramedic
PHPE Student	PHPE	Assessment - Paramedic
PHPE Lapsed Registration	PHPE	Assessment - Paramedic

NOTE: Successful completion of <u>ANY ASSESSMENT</u> exam noted above will result in the issuance of Pennsylvania certification. Individuals seeking National Registry certification MUST follow the National Registry policies and procedures.

#### **Regional EMS Council Process:**

Create a Regional EMS	Council account at www.nremt	org in	order to verif	v BLS	studen

o Only 1 person from the Regional EMS Council is permitted to have this access

**NOTE**: The following must be done within 2 business days (with the exception of holidays then this must be completed the following business day) of a Pennsylvania Department of Health, Bureau of EMS Psychomotor exam to validate the successful completion of the exam and permit the student to attempt the cognitive exam at a Pearson Vue Testing Center.

Log into www.nremt.org
Choose the option for STATE EMS OFFICE
Choose manage candidates
<ul> <li>COURSE COMPLETION VERIFICATION</li> </ul>
NOTE: This must be done by the EMS Educational Institute
Select practical exam verification
Select Application level
<ul> <li>Under Application created date range choose</li> </ul>

Page 33 of 89 06/06/2014

- Application created begin date
- Application created end date

NOTE: It is sometimes easier to have the dates 6 months apart to locate the students of a particular class

- ☐ EMS Education Program
  - o Click the List and all EMS Educational Institutes will appear that have an account

**NOTE:** If you have students in a psychomotor exam that is not in your region, you still must verify their Practical Exam Verification

- o Enter the CANDIDATE by Social Security Number
- o **NOTE:** If you do not have the candidate's full Social Security Number, you can leave this field blank, and then choose select. If you do this, you will then have access to all students from a particular EMS Educational Institute's program that needs verified.
- Click Select
- ☐ Click SUCCESSFUL PRACTICAL SKILLS COMPLETION in the line next to the student
  - Enter the date (MM/YYYY) that the Psychomotor Exam was completed.

**NOTE**: This is for successful completion of ALL stations, which makes the candidate eligible for the cognitive exam

☐ Click SUBMIT

Page **34** of **89 06/06/2014** 

#### CREDIT FOR CONTINUING EDUCATION

- 1 credit = 60 minutes of instruction
- Courses must be a minimum of 30 minutes.
- Providers cannot miss more than 15% of the course.
- Credit can only be received one time per renewal cycle per course.
- Credits cannot be carried over from one certification period to another.
- Credit will not be awarded for courses not completed. Classroom settings shall have a check in/check out process to ensure the provider has met the course educational objectives.
- Coned Sponsor is responsible for ensuring the provider has met the course requirements.
- EMS provider or EMSVO teaching the course will receive the same credits as the course is approved.
- Continuing Education Sponsors, EMS Providers, EMSVO and EMS Instructors will only receive continuing education credit for teaching the same course once per registration renewal cycle.
- EMS providers or EMSVO who attend or teaches a course offered with National or State Accreditation may apply to receive credit.
- EMS providers or EMSVO have to prove the course met the standards required.
- Coned credits can be sought for self-study courses. The EMS provider or EMSVO must apply to BEMS for credit prior to beginning the course.
- Coned credits shall be awarded for courses not in a classroom setting as long as it was approved in that manner.
- A record of the coned credits for the EMS providers and EMSVO will be maintained by BEMS that may be accessed at <a href="https://ems.health.state.pa.us/EMSPortal/Login.aspx">https://ems.health.state.pa.us/EMSPortal/Login.aspx</a>
- It is the responsibility of the EMS provider or EMSVO to review their continuing education record for any discrepancies and to report any noted to the Regional EMS Council.
- EMS providers or EMSVO may self-report continuing education through the EMS Registry system with the release of the new EMS Registry System (date to be determined).

Reference: EMS Systems Act Section 1023.32

Page 35 of 89 06/06/2014

#### EMS EDUCATIONAL INSTITUTE ACCREDITATION PROCESS

Submit accreditation application to the regional EMS council. Re-accreditation applications should be submitted at least 180 days in advance, but not more than a year prior to expiration.
Regional EMS council reviews form and supporting documentation.
Within 30 days, regional EMS council conducts an onsite inspection for BLS
EMS Educational Institutes.
Orientation meetings covering the accreditation process should be conducted with each of the following:
<ul> <li>Administrative Director</li> </ul>
<ul> <li>Medical Director</li> </ul>
<ul> <li>Program and/or Course Coordinator</li> </ul>
<ul> <li>Minimum of one Lead Instructor (if they don't hold one of the previous mentioned positions)</li> </ul>
<ul> <li>Inspection process includes:</li> </ul>
<ul> <li>Record Keeping (per class and per student)</li> </ul>
(1) Counseling documentation
(2) Test results
(3) Skills Sheets

- (4) Patient Contact Completion forms
- (5) NIMS/ICS/Hazmat certificates
- (6) Signed Code of Conduct
- (7) Additional signed policy requirements sheets per the Educational Institute
- On and off campus sites
  - (1) Include physical address of each site
  - (2) Include physical location of each classroom
- Personnel information
  - (1) Includes CV or resume for administrative director and medical director
  - (2) Includes CV or resume for Course Coordinator and Lead Instructors
- Review and inspection of equipment
  - (1) Includes an inventory list of equipment and supplies
- □ ALS Educational Institutes must conform to the most current CoAEMSP guidelines.
  - o ALS EMS Educational Institute inspections are completed by CoAEMSP and CAAHEP.
  - ALS EMS Educational Institutes accredited by CoAEMSP/CAAHEP shall be considered to have met requirements and shall be accredited.

Page 36 of 89 06/06/2014

 Before the end of the third year of Pennsylvania accreditation cycle, a renewal application must be submitted with updated personnel information.

**NOTE**: An inspection must be conducted to review equipment and supplies as CoAEMSP does not review these.

- o COAEMSP accreditation is 5 years however ALS EMS Educational Institutes must be reaccredited every 3 years to maintain Pennsylvania accreditation.
- ALS Educational Institutes are responsible for any costs or fees associated with CoAEMSP and CAAHEP.

C. II II II I
Regional EMS council forwards recommendation to the Department with an endorsement or an explanation why the application isn't endorsed.
Within 150 days, the Department will make a determination;
o Full accreditation
o Conditional accreditation
o Non-Accreditation
EMS Educational Institutes with full or condition status shall submit reports as requested.

□ Notification must be made by the Educational Institute at least 90 days prior to a change in ownership or control of the institute. Accreditation isn't transferrable.

☐ EMS Educational Institutes are subject to review, including records, facilities and equipment.

- o All EMS Educational Institutes must notify the Regional EMS Council within 30 days of changes in executive level personnel.
- EMS Educational Institutes that intend to conduct courses under a regional EMS Council other than the one their accreditation is through must amend their application. The new application will be processed by the regional EMS Council and acted upon by the Department within 90 days.

Reference: EMS Systems Act Section 1025.2

Page **37** of **89 06/06/2014** 

# EMS EDUCATIONAL INSTITUTE OPERATION REQUIREMENTS

EN	AS Educational Institutes shall be one of the following;
0	Secondary or Postsecondary Institution;
0	Hospital;
0	Regional EMS council;
0	Educational institute in a branch of the armed forces;
0	OR an entity which meets the criteria set by 1025.1
BL	S Educational Institutes may conduct the following courses:
0	Emergency medical responder course (EMR)
0	Emergency medical technician course (EMT)
0	Advanced Emergency Medical Technician course (AEMT)
ΑI	S Educational Institutes may conduct the following courses:
0	Any course listed above;
0	Paramedic course
0	Pre-Hospital Registered Nurse course (PHRN)
	AS Educational Institutes shall register the location and staffing plan of any certification courses at ast 30 days prior to the first class.
EN	AS Educational Institutes shall have an advisory committee;
0	Comprised of representatives of the EMS community, regional EMS Council, and institute's medical director;
0	Committee shall meet at least annually to establish goals and objectives and to monitor the EMS educational institute's performance.
EN	AS Educational Institutes must disclose the following to students and perspective students;
0	Accreditation status;
0	Contact information for the regional EMS council and the department;
0	Institute's admissions, code of conduct for students and instructors, and discharge policies and practices;
0	Functional job analysis for each provider classification;
0	Requirements for completing each certification course, including notice of the books and materials required
0	Tuition fees and all other costs involved
0	Policy and process for withdrawal from a course and the refund of tuition and other fees;
0	Information on how students may perform clinical work while enrolled the course;

Page 38 of 89 06/06/2014

 Percentage of students for the previous 3 years who enrolled in and completed each EMS provider educational course offered by the institute;

EMS certification and a percentage of the students who obtained certification after first examination: o Regulatory requirements for testing; o Policies for prevention of all forms of harassment; EMS Educational Institute must have a medical director who is a physician with experience in emergency medical care and demonstrated ability in education and administration. Medical Director's responsibilities include; o Reviewing course content to ensure compliance; Reviewing and approving criteria for recruitment, selection and orientation of faculty; o Providing technical advice and assistance to faculty and students by being an active member of the advisory committee; o Reviewing the quality and medical content of the education materials to ensure compliance with protocols; o Review new technology for training and education. o Signing skill verification forms for students. ALS Educational Institutes Medical Directors responsibilities include; o All of the above mentioned; Approving content of written and practical skills examinations; o Identifying and approving facilities where students fulfill clinical and field internship requirements; o Identifying and approving individuals to serve as field and clinical preceptors; Signing skill verification forms for students. BLS Educational Institutes shall have an administrative director with 2 years' experience in administration and 3 years of prehospital care. ALS Educational Institutes shall have an administrative director with 2 years' experience in administration and 3 years in ALS prehospital care, and a Bachelor's degree from an accredited school of higher education, and an EMS provider certification above AEMT. Administrative Director responsibilities include ensuring; • Adequacy of the process for screening student applications and the student selection process;

o Percentage of students for the previous 3 years, for each EMS provider course, who obtained

• Adequate administration of the course and written and practical skills examinations involved in the course;

Adequate inventory of necessary educational equipment and that training equipment is properly

• There is a system for maintenance of student records and files;

o Adequacy of the screening and selection of instructors;

maintained;

o There is an appropriate mechanism to resolve disputes between students and faculty;

Page **39** of **89** 

	Department and the regional EMS council. Another person may be designated to perform this function as long as they are monitored by the administrative director.	
EN	AS educational institute shall designate a course coordinator for each course.	
Co	surse coordinator shall satisfy the following requirements;	
0	Reading and language skills commensurate with resource materials being utilized;	
0	Knowledge of the Statewide EMS protocols, the regional EMS protocols, the National Education Standards and the National Registry of EMT's;	
0	Three years of clinical experience providing prehospital care at or above the EMT level (BLS);	
0	Three years of clinical experience providing prehospital care at or above the AEMT level (ALS);	
0	Certification as an EMT Instructor.	
	surse coordinator is responsible for management and supervision of each course they serve as the surse coordinator.	
Sp	ecific duties of the course coordinator shall by assigned by the EMS educational institute.	
On	e person may serve as both the administrative director and a course coordinator.	
EN	AS educational institute shall ensure availability of qualified instructors.	
EMS educational institute shall make available faculty development for EMS instructors in concep of utilizing a variety of instructional strategies, adapting to students with diverse backgrounds and different learning styles and be responsible for ensure that the instructors are competent in providing education employing those strategies.		
Ins	structors shall be 18 years or older and possess a high school diploma or GED.	
At	least 75% of instruction shall be provided by instructors who are either of the following;	
0	EMS instructors certified by the Department who have at least 3 years' experience as an EMS provider at or above the level they are instructing and at least 2 years' experience teaching EMS courses at or above the level they are teaching;	
0	Determined by the course coordinator and medical director to meet or exceed these standards.	
ex	edical Director, in conjunction with course coordinator, is responsible for verifying the special pertise of an instructor who doesn't satisfy the above requirements and for specifying the portion the curriculum they are able to teach.	
	structors are responsible for presenting course materials in accordance with the establish criculum.	
EN	AS education institutes shall ensure the availability of clinical preceptors;	
0	Clinical preceptors are responsible for the supervision and evaluation of students while fulfilling clinical requirements.	
0	EMS educational institutes shall ensure the availability for qualified field preceptors for each student enrolled in a course at or above AEMT level.	
0	EMS educational institutes shall ensure the availability for qualified field preceptor for each	

o Administrative director shall serve as the liaison between the EMS educational institute, the

Page 40 of 89 06/06/2014

student below an AEMT level for which is provides a field internship.

- o EMS educational institutes shall use as a field preceptor an EMS provider who is certified at or above the level of the course being taught.
- Field preceptors are responsible for supervision and evaluation of students while fulfilling a field internship. A field preceptor shall directly supervise a student's performance of any EMS skills which the student isn't certified to perform.
- EMS educational institute shall maintain educational facilities necessary for the provision of EMS provider educational courses, including satisfying State and Federal standards. Facilities shall include classrooms, space for equipment storage, and be of sufficient size and quality to conduct didactic and practical skills performance sessions.
  - Regional EMS Councils shall inspect these facilities and deem them acceptable or unacceptable based on these conditions. Facilities should be clean, safe, and should enhance the education process by being free of interruptions and distractions.
- EMS educational institutes shall provide, properly prepare and maintain essential equipment and supplies to administer the course.
  - o EMS educational institute shall have the following operating procedures;
  - Adopt and implement a nondiscrimination policy;
  - Maintain a file on each enrolled student which includes class performance, practical and written examination results, and student progress reports;
  - o Provide a mechanism by which students may grieve decisions made by the institute regarding dismissal from the course;
  - o Provide students with preparation for testing;
  - An ADA Accommodations policy;
  - An advertised attendance policy;
  - Minimum and maximum class sizes;
  - o Counseling policy to include contact information of how to initiate counseling;
  - Course schedule for each course;
  - Course syllabus for each certification level including course objectives, competencies and description of course;
  - Harassment policy;
  - Rules of Conduct;
  - o Insurance verification for the liability of the Instructors and the Institution;
  - Student's rights and responsibilities;
  - Successful completion criteria;
  - Ocot of the course per each student for each certification level;
  - College credit policy;
  - A policy for regarding the transfer of a student into or out of a course from one educational institute to another;

Page 41 of 89 06/06/2014

- A continuing quality improvement process in place for students, instructors, and clinical evaluation;
- o Require each student to complete an application provided by the Department;
- Require each student to complete and submit the form for reporting criminal convictions, discipline and exclusion from a State or Federal health care program. Inform each student it is their duty to report any changes in this information to the Department.
- o Forward a copy of the form completed for criminal convictions to the regional EMS council, no later than 14 days after the first class session;
- Prepare a course completion form for each student who successfully completes the course and forward that form to the regional EMS council, no later than 14 days after completion of the course.
- Participate in EMS educational institute system evaluation activities as requested by the Department.
- □ EMS educational institute and an applicant for EMS educational institute shall make available to the Department or regional EMS council, upon request, its educational facility for inspection and provide them with complete and accurate records relating to the institutes compliance of requirements.

Reference: EMS Systems Act Section 1025.1

Page **42** of **89 06/06/2014** 

# **ENDORSEMENT OF COURSE OR EXAMINATION**

	Completion of Student Application located at <a href="https://ems.health.state.pa.us/emsportal">https://ems.health.state.pa.us/emsportal</a>
	Completion of EMS Provider Certification Application
	Proof of course completion (per most current EMS Information Bulletin)
	Proof of current CPR certification as defined by current EMS Information Bulletin
	Provide government issued photo ID for proof of age
	[Regional Council Use] reviews and verifies all documents provided
	o If positive criminal history follow criminal history process
	the course is approved (see appendix) by the DOH BEMS and applicant is not required to complete an amination:
	o Follow Regional Council process below
	egional Council Use] If course is approved (see appendix) and the applicant is eligible to follow exam ocess:
	Provide information for psychomotor exam, location(s), date(s) and requirements
	NOTE: Applicants must have photo ID with them at the exam site
	Inform candidate to go to <a href="www.nremt.org">www.nremt.org</a> and <a href="www.nearsonvue.com">www.nremt.org</a> and <a href="www.nearsonvue.com">www.nremt.org</a> and <a href="www.nearsonvue.com">www.nearsonvue.com</a> to create a profile and register for cognitive exam
	<ul> <li>Notify applicant that they are responsible for all requirements, costs and fees associated with exam(s)</li> </ul>
Re	egional EMS Council Process:
No	ote: See Appendix for codes
1)	Complete online student application (Completed by practitioner or Regional Council staff)
<b>2</b> \	Note: See appendix for codes
2)	Log into EMSR Click on Continuing Education Record/EMSRS
•	Click on Approve Student Apps
•	Click on Practitioners name
•	Enter Certification Class number (2 Digit year +2 digit reciprocity code +3 digit region code) Click on approve

Page **43** of **89 06/06/2014** 

• Click on Return to Student Submitted App Queue

- Click on home
- Click on certification by endorsement
  - Select individual's name that is listed
  - Fix any spelling or spacing errors in name and address
  - Enter email address
  - Check certification by endorsement under certifications tab
  - Enter the authorization date
  - Enter the CPR expiration date
  - Enter in NOTES tab "Date of action, AA to EMR Transition, recognized certification with expiration date, and your initials or user ID"
  - Click save profile
- Delete the entry from the certification by endorsement queue
  - o Individual will show up in the output queue
  - o Delete certification materials from output queue
- Look practitioner up in EMSRS
- Change the expiration date to match the expiration date on the reciprocal State certification card.
- Click on Notes tab, Enter date of action, reason for date change and initials or user ID
- Click save profile
- Add new certification materials into the output queue
- From the "Queue Summary" page;
  - Print certificates
  - Print letters
  - Print wallet cards
  - 1. From the "Queue Summary" page print certificates, letters and wallet cards

Reference: EMS Systems Act Section 1023.33

Page 44 of 89 06/06/2014

# INITIAL & CONTINUING EDUCATION REQUIREMENTS

### **Initial Certification Requirements**

Certification	Minimum Age	Course/license Requirements	Current CPR required	Registration period	Cognitive (written) exam required	Psychomotor (practical) exam required	Other
EMSVO	18	EVOC	N/A	3 years	N/A	N/A	Current driver's license
EMR	16	EMR	Yes	3 years	Yes*	Yes	
EMT	16	ЕМТ	Yes	3 years	Yes*	Yes	
AEMT	18	AEMT or EMT + required coned and skills	Yes	2 years	Yes	Yes	
Paramedic	18	Paramedic	Yes	2 years	Yes	Yes	
PHRN	18	Pennsylvania RN	Yes	2 years	Yes	Yes	
РНРЕ	18	Pennsylvania Physician Assistant	Yes	2 years	Yes	Yes	
PHP		Residency Program (defined in Section 1023.30 i) in addition to ACLS, APLS or PALS, ATLS	Yes	2 years	No	Yes	

<sup>\*</sup> Candidates Ages 16-18 take NREMT Cognitive Assessment Examination

Page **45** of **89** 06/06/2014

#### **Continuing Education Requirements**

Certification	Renewal Cycle	<b>Total Credits</b>	Credits in Patient Care or Core	CPR (completed or taught)
EMSVO	2 year/3 year	2/3* **	2/3	NA
EMR	3 year	16	12	Biennially
EMT	3 year	24	18	Biennially
AEMT	2 year	36	27	Biennially
Paramedic	2 year	36	27	Biennially
PHRN	2 year	36	27	Biennially
PHPE	2 year	36	27	Biennially
РНР	2 year	36	27	Biennially

<sup>\*</sup>Required in addition to the credits required for EMS provider certification.

Reference: EMS Systems Act 1023.22, 1023.24, 1023.25, 1023.26, 1023.27, 1023.28, 1023.29. 1023.30. 1023.31

<sup>\*\*</sup>The EMSVO affiliated with a QRS that does not function on an ambulance does not have continuing education requirements.

# LAPSE OF EMS REGISTRATION FOR ALL EMS PROVIDER LEVELS

**Note:** EMS Providers that reside outside the commonwealth must maintain affiliation with a PA Licensed EMS Agency to qualify for recertification.

#### EMS Provider expired within 2 years must meet following requirements:

- 1) Completion of EMS Provider certification application
- 2) Proof of previous EMS certification
- 3) Proof of current CPR certification
- 4) Proof of clinical care and core continuing education credits
- 5) Create an account on www.nremt.org and submit for approval from Regional EMS Council
- 6) Successful completion of the National Registry of EMT (NREMT) cognitive Assessment Examination

#### EMS Provider expired more than 2 years must meet the following requirements:

- 1) Completion of EMS Provider certification application
- 2) Proof of previous certification

NOTE: Pre 1995 National Standard Curriculum (NSC) is not eligible

- 3) Proof of current CPR certification
- 4) Proof of clinical care and core continuing education credits for each lapsed registration period
- 5) Create an account on www.nremt.org and submit for approval from Regional EMS Council

**NOTE:** This will NOT provide a National Registry certification this exam is only used as a validation to receive state certification. Students are responsible for all fees/costs associated with the certification testing process.

- 6) Successful completion of the Pennsylvania / National Registry of EMT (NREMT) Psychomotor examination
- 7) Successful completion of the National Registry of EMT (NREMT) Cognitive exam (see matrix in the Appendix)

**NOTE:** All BLS certifications expire the last day of the quarter at midnight

#### **Regional EMS Council Process:**

8) Refer to the BLS Psychomotor exam process and cognitive exam verification

Reference: EMS Systems Act 1023.21 Section E

Page 47 of 89 06/06/2014

#### RECIPROCITY

- ☐ Applicant will furnish the following:
  - o Completed Student Application located at <a href="https://ems.health.state.pa.us/emsportal">https://ems.health.state.pa.us/emsportal</a>
  - o Completed EMS Provider Certification Application
  - o Copy of government issued photo ID for proof of age
  - o <u>Certified</u> criminal history background check from:
    - Current and previous state(s) of residence and
    - State(s) where certification is held and/or was held.(if applicable)
  - o Driver's license History
  - o Proof of current CPR certification as defined by current EMS Bulletin
  - o Copy of current state and/or National Registry certification
  - Military applicants with current National Registry must provide proof of military service
    - DD 214 form (military verification) or
    - DD form 2-1 (For current Military active duty service)
    - Military ID
  - The Pennsylvania department of Health determines criteria is equivalent to the criteria or type of EMS provider
    - The Pennsylvania Department of Health can provide certification reciprocity only for certifications recognized in PA
- ☐ Completed verification for EMS practitioner form

**NOTE:** Provider seeking reciprocity must present themselves at a regional EMS council office and bring a government issue photo ID to complete the reciprocity process

#### **Regional EMS Council Process**

**Note**: See Appendix for Codes (Reciprocity codes will automatically give the applicant a 3 year expiration date, which <u>MUST</u> be changed to match current recognized certification expiration date. Continuing Education requirements will be prorated for the initial certification period)

Upon receipt of verification form:

- 1) Check for approval from state which applicant has current certification and verify there are no administrative actions or restrictions connected to the certification
  - a) Verify the expiration date of the current state or national registry certification
    - i) To check status is National Registry
      - (1) Go to www.nremt.org

Page 48 of 89 06/06/2014

- (2) Log in under your user name
- (3) Click "check status of Nationally Certified EMS Professional"
- (4) Enter NREMT certification number
- (5) Click "submit"
- (6) Print page for proof of certification
- ii) Regional Council will add the issue date so that the expiration date, does NOT exceed the current expiration of the state or national registry expiration date.

**Note:** See appendix for codes

2) Complete online student application (Completed by practitioner or Regional Council staff)

**Note**: See appendix for codes

- 3) Log into EMSR
  - a) Click on Continuing Education Record/EMSRS
  - b) Click on Approve Student Apps
  - c) Click on Practitioners name
  - d) Enter Certification Class number (2 Digit year +2 digit reciprocity code +3 digit region code)
  - e) Click on approve
  - f) Click on Return to Student Submitted App Queue
  - g) Click on home
  - h) Click on certification by endorsement
    - i) Select individual's name that is listed
    - ii) Fix any spelling or spacing errors in name and address
    - iii) Enter email address
    - iv) Check certification by endorsement under certifications tab
    - v) Enter the authorization date
    - vi) Enter the CPR expiration date
    - vii) Enter in NOTES tab "Date of action, Reciprocity from XX State, recognized certification with expiration date, and your initials or user ID"
    - viii) Click save profile
  - i) Delete the entry from the certification by endorsement queue
  - i) Individual will show up in the output queue
  - k) Delete certification materials from output queue
  - 1) Look practitioner up in EMSRS
  - m) Change the expiration date to match the expiration date on the reciprocal State certification card.
  - n) Click on Notes tab, Enter date of action, reason for date change and initials or user ID
  - o) Click save profile
  - p) Add new certification materials into the output queue
  - q) From the "Queue Summary" page;
    - i) Print certificates
    - ii) Print letters

Page 49 of 89 06/06/2014

- iii) Print wallet cards
- iv) Provide 2 (two) certification patches

Reference: EMS Systems Act 1023.34

Page **50** of **89 06/06/2014** 

# **APPENDIX**

Page 51 of 89 06/06/2014

#### Emergency Medical Services of Northeastern PA, Inc.

169 CenterPoint Boulevard Jenkins Township, PA 18640-6134 (570) 655-6818 (800) 427-1911 Fax (570) 655-6824 Counties: Bradford, Susquehanna,

Lackawanna; <u>Luzerne</u>; Pike; Wayne; Wyoming

www.emsnp.org emsnp@emsnp.org

#### LTS EMS Council

542 County Farm Road, Suite 101 Montoursville, PA 17754-9621 (570) 433-4461 Fax (570) 433-4435 Counties: <u>Lycoming</u>; Tioga; Sullivan

www.lyca.org LTSinfo@lyca.org

#### Montgomery County Emergency

Medical Services Office of Emergency Medical Services 1175 Cors hohocken Road Cors hohocken, PA 19428 (610) 278-2666 Fax (610) 278-6254 County: Montgomery

www.montcopa.org/dps emsinfo@montcopa.org

#### Philadelphia EMS Council

Philadelphia Fire Department 3061 bland Ave Philadelphia, PA 19153 (215) 685-4216 Fax (215) 685-4207 County: Philadelphia www.phila.gov pfd.regems@philagov

#### Seven Mountains EMS Council, Inc.

523 Dell Street Bellefonte, PA 16823 (814) 355-1474

Counties: Centre; Clinton; Juniata; Mifflin

www.smemsc.org mwolfgang@smemsc.org

#### Southern Alleghenies EMS Council, Inc.

123 Olde Farm Office Road
Duncansville, PA 16635
(814) 696-3200 Fax (814)696-0101
Counties: Bedford; <u>Blair</u>; Cambria; Fulton;
Huntingdon; Somers et
www.saems.com
saems@saems.com

#### Susquehanna EHS Council, Inc.

44 Universal Road
Selinsgrove, PA 17870
(570) 473-7834 Fax (814) 355-5149
Counties: Columbia; Montour; <u>Northumberland;</u>
Snyder; Union

www.sets.corg mwolfgang@smens.corg

# PENNSYLVANIA REGIONAL EMERGENCY MEDICAL SERVICES COUNCILS

EMS EDUCATIONAL RESOURCE GUIDE

For Questions & Exam Assistance



Pennsylvania Department of Health Bureau of Emergency Medical Services

Room 606, Health & Welfare Bldg 625 Forster Street Harrisburg, PA 17120-0701 (717) 787-8740 FAX (717) 772-0910

http://www.portalistate.pa.us/portali

02/21/2014

Page 52 of 89 06/06/2014

There are fifteen (15) Regional EMS Councils throughout the Commonwealth, whose function is to plan, develop, maintain, expand and improve EMS systems within a specific geographical area of this Commonwealth. Each regional council is listed and is color-coded to the map below.



#### Bucks County Emergency Health Services

911 Freedom Way Nyland, PA 18974-5109 (215) 340-8735 Fax (215) 957-0765 County: Bucks

www.bloehs.com Infa@bloehs.com

#### Chester County EMS Council

Department of Emergency Services 601 Westtown Road -- Suite 12 P.O. Box 2747 West Chester, PA 19380-0990 (610) 344-5000 Fax (610) 344-5050

County: Chester www.ches.coems.org hemoore@ches.co.org

#### Delaware County EHS Council, Inc.

Government Center Building, Room G-5 201 W. Front Street Media, PA 19063-2708 (610) 891-5310 Fax (610) 891-5375

County: Delaware

http://www.co.delaware.pa.us/intercommunity/ems

webmaster@co.delaware.pa.us

#### Eastern Pa EMS Council, Inc.

4801 Kernsville Road, Suite 100
Orefield, PA 18069-2317
(610) 820-9212 Fax (610) 820-5620
Counties: Berks; Carbon; Lehigh; Monroe;
Northampton; Schuylkill
www.easternems.coundl.org
info@eastemems.coundl.org

#### EHS Federation, Inc.

722 Limekiln Road New Cumberland, PA 17070-2354 (717) 774-7911 Fax (717) 774-6163 Counties: Adams; Cumberland; Dauphin; Franklin; Lancaster, Lebanon; Perry, <u>York</u>

www.ehsf.org info@ehsf.org

#### **Emergency Medical Service Institute**

1002 Church Hill Road
Pittsburgh, PA 15205-9006
(412) 242-7322 Fax (412)787-2340
Counties: <u>Allegheny</u>; Armstrong; Beaver; Butler;
Fayette; Greene; Indiana; Lawrence;
Washington; Westmoreland
www.emsi.org

#### EMMCO East, Inc.

info@emsi.org

1411 Million Dollar Highway
Kersey, PA 15846-9327
(814) 834-9212 Fax (814)781-3881
Counties: Cameron; Clearfield; Elk Jefferson;
McKean; Potter
www.emmcoeast.org
info@emmcoeast.org

#### EMMCO West, Inc.

16271 Conneaut Lake Road, Suite 101 Meadville, PA 16335-3814 (814) 337-5380 FAX (814) 337-0871 Counties: Clarion; <u>Crawford</u>; Erie; Forest; Mercer; Venango; Warren

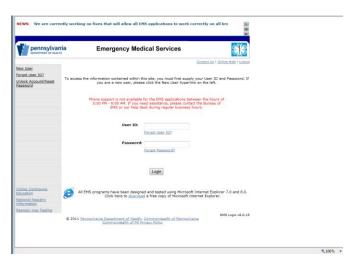
www.emmco.org

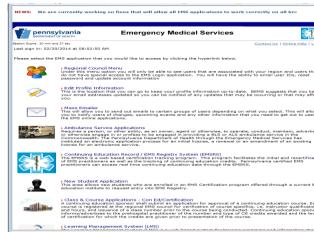
EMSVO Certification Matrix					
Initial Certification	Registration Continuing Education	Additional Notes			
Completes an application.  Is 18 years of age or older.	3 year registration 1 hour per year (3 hours / registration period)	No continuing education requirements exists for the EMSVO that is only affiliated with a Quick Response Service (QRS)			
Has a current driver's license.  Is not addicted to alcohol or drugs.	3 year registration 1 hour per year (3 hours / registration period)	Transition for operators of ground ambulances and squad vehicles. A person who drove an ambulance or squad vehicle prior to April 10, 2014, and who satisfies			
Is free from physical or mental defect or disease that may impair the person's ability to drive a ground EMS vehicle.  Has successfully completed an	3 year registration 1 hour per year (3 hours / registration period)	the certification requirements under PA Code § 1023.22 (b), may serve as an EMSVO until July 9, 2014, without having secured a certification as an EMSVO.			
emergency vehicle operator's course of instruction approved by the Department.  Has not:	2 year registration 1 hour per year (2 hours / registration period)	Documented proof of completion of a Pennsylvania Department of Health approved Emergency Vehicle Operator Course (EVOC)			
Been convicted within the last 4 years prior to the date of application of driving under the influence of alcohol or drugs.	2 year registration 1 hour per year (2 hours / registration period)	<ul> <li>Copy of original course</li> <li>completion certificate OR</li> <li>Recorded on Provider</li> </ul>			
Within the last 2 years prior to the date of application been convicted of reckless driving or had a driver's license suspended due to use of drugs or alcohol or a moving traffic violation.	2 year registration 1 hour per year (2 hours / registration period)	Continuing Education Record in Pennsylvania Emergency Medical Services Registry System (EMSRS) OR			
Has successfully completed an EVOC following a disqualification from certification under paragraph (7), regardless of whether the person	2 year registration 1 hour per year (2 hours / registration period)	<ul> <li>EMS Education Institute</li> <li>Course Roster OR</li> <li>Approved EMS Agency</li> <li>Licensing Application</li> </ul>			
previously.	2 year registration 1 hour per year (2 hours / registration period)	Personnel Roster			
	Initial Certification  Completes an application.  Is 18 years of age or older.  Has a current driver's license.  Is not addicted to alcohol or drugs.  Is free from physical or mental defect or disease that may impair the person's ability to drive a ground EMS vehicle.  Has successfully completed an emergency vehicle operator's course of instruction approved by the Department.  Has not:  Been convicted within the last 4 years prior to the date of application of driving under the influence of alcohol or drugs.  Within the last 2 years prior to the date of application been convicted of reckless driving or had a driver's license suspended due to use of drugs or alcohol or a moving traffic violation.  Has successfully completed an EVOC following a disqualification from certification under paragraph (7), regardless of whether the person successfully completed the course	Initial Certification  Completes an application.  Is 18 years of age or older.  Has a current driver's license.  Is not addicted to alcohol or drugs.  Is free from physical or mental defect or disease that may impair the person's ability to drive a ground EMS vehicle.  Has successfully completed an emergency vehicle operator's course of instruction approved by the Department.  Been convicted within the last 4 years prior to the date of application of driving under the influence of alcohol or drugs.  Within the last 2 years prior to the date of application been convicted of reckless driving or had a driver's license suspended due to use of drugs or alcohol or a moving traffic violation.  Has successfully completed an EVOC following a disqualification from certification under paragraph (7), regardless of whether the person successfully completed the course previously.  Registration 3 year registration 1 hour per year (3 hours / registration 2 year registration 1 hour per year (2 hours / registration) 2 year registration 2 year registration 1 hour per year (2 hours / registration period)  2 year registration			

#### STUDENT APPLICATION INSTRUCTIONS

The information provided on this application is secure and will only be shared with your EMS Educational Institute, PA Regional Council staff and The Bureau of EMS staff. Do NOT make any changes to the profile information or password as this may delay the processing of your application.

Step 1, go to <a href="https://ems.health.state.pa.us/emsportal">https://ems.health.state.pa.us/emsportal</a> This page is known as the EMS Application page or EMS Portal. Log in with the user ID and password provided by the Regional EMS Council. DO NOT attempt to change the user profile information or password. Your information is secure!





Step 2, Find "New Student Application" By clicking

on this link you will enter the student application. Once the information is submitted it will go to the PA Regional EMS Council and is only viewable by Regional Council staff and Bureau of EMS.



Create New Student Application

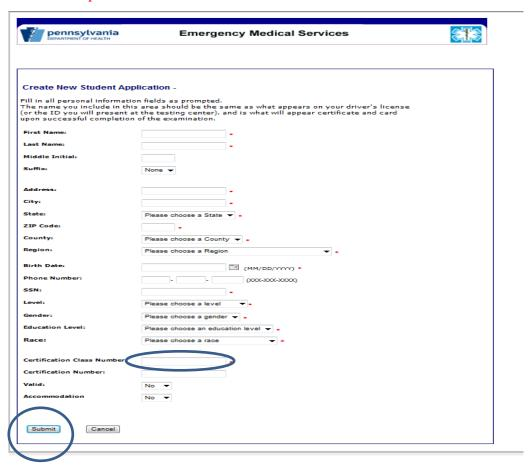
Eill in all personal information fields as prempted.

The same you include in this rare should be the same as what appears on your driver's license (ser's to you will present so the testing centry), and is what will appear certificate and card users accessed to competent of the extension of the same as what appears on your driver's license (ser's to you will present as the testing centry), and is what will appear certificate and card users accessed to the same as a shart appears on your driver's license (ser's to you will present the same as what appears on your driver's license (ser's to your driver's license of the same as what appears on your driver's license (ser's to your driver's license of the same as what appears on your driver's license and card users like the same as what appears on your driver's license and card users like the same as what appears on your driver's license and card users like the same and card users like the same as what appears on your driver's license and card users like the same and card users like the same and card users like the same as what appears on your driver's license and card users like the same as what appears on your driver's license and card users like the same as what appears on your driver's license and card users like the same as what appears on your driver's license and card users like the same as what appears on your driver's license and card users like the same as what appears on your driver's license and card users like the same as what appears on your driver's license and card users like the same as what appears on your driver's license and card users like the same as what appears on your driver's license and card users like the same as what appears on your driver's license and card users like the same as what appears on your driver's like the same as what appears on your driver's like the same as what appears on your driver's like the same as what appears on your driver's like the same as what appears on your driver's like the sa

staff.

Page 55 of 89 06/06/2014

Step 3, Complete the form down to certification class number. Enter the certification class code. (See chart below if not attending a certification course) Then click submit. Once the information is submitted it will go to the Regional EMS Council and is only viewable by Regional Council staff and Bureau of EMS staff. If you receive an error message at the top of this page after you click on the submit disregard the message and log out, your application will still appear in the Regional Council queue. Your Name, address, Date of Birth and social security number must match the information provided to NREMT.



Code	Level
AATR	Ambulance Attendant to EMR transition
RECIPRO	Reciprocity
RENEW	Certification Renewal
PHRN	Pre-Hospital Registered Nurse
EMSVO	Emergency Medical Service Vehicle Operator
PHYS	Physician
PHPE	Prehospital Physician Extender
PHPE	Prehospital Physician
MED CMD	Medical Command Physician

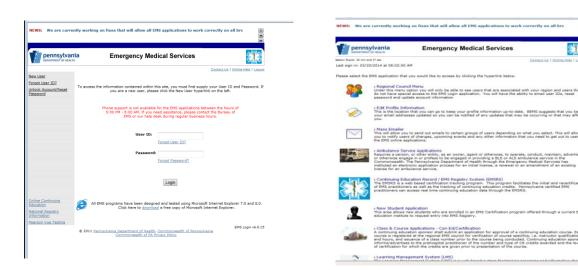
Page 56 of 89 06/06/2014



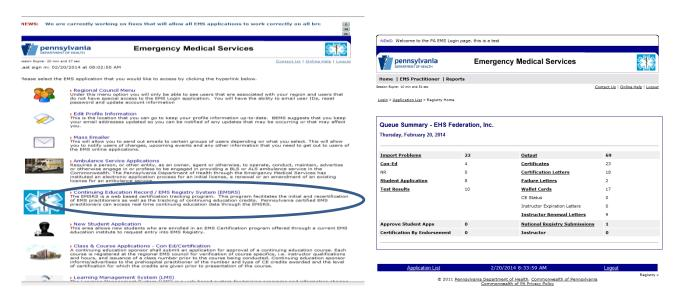
# NATIONAL REGISTRY SUBMISSIONS QUEUE

The steps outlined below are for Regional Council processing of national registry examination results that are populated in the Regional EMS Council "National Registry Submissions" queue. When these results are processed using the steps below the candidates will then be certified.

Step 1, go to <a href="https://ems.health.state.pa.us/emsportal">https://ems.health.state.pa.us/emsportal</a> and log in using your EMS portal log in. This page is known as the EMS Application page or EMS Portal.

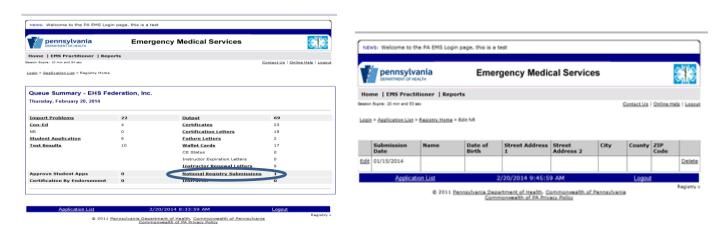


Step 2, Find the blue star of life and then left click on, "Continuing Education Record / EMS Registry System (EMSRS)" also known as the EMS portal. By clicking on this link you will enter the EMS portal also known as your queues as shown below.

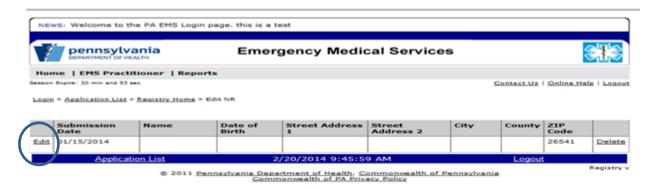


Page 57 of 89 06/06/2014

Step 3, Click on "National Registry Submissions" link (circled below). When clicking on this link you will then see your current submissions as pictured below on the right.



Step 4, click on edit to open the record. Please note, in some cases you will find submissions for practitioners that are already certified in Pennsylvania. Please process those records just like any other submission. It will not affect the practitioner's certification. Do not delete those records unless you are 100% sure that this is a duplicate submission



Step 5, View the record and take note of the level and the training site code. In the example viewed below, this practitioner has taken the Paramedic Assessment Exam. The two identifying factors are 1. The level is Paramedic and 2. The training site code is 999PA. The training Site code of 999 or 999PA will only show on an assessment examination. The only candidates that take these exams currently are PHRN candidates, EMT reinstatements and EMT candidates that are under 18 years of age. PHRN candidates will only take the Paramedic Assessment exam. EMT reinstatements and EMT candidates that are under 18 years of age will only take the EMT Assessment examination.

Page 58 of 89 06/06/2014



Step 6, Enter the certification class number without the dashes.

PHRN certification class number will be the two digit year (14) the two digit level or code (40) three digit the class number will be entered as 1440003. (See Page # 62 for processing PHRNs)

EMT reinstatements will be entered as two digit year (14) the two digit level or code (71) and three digit region number (003). The certification class number 1471003 will be entered.

Additional codes can be found below. Reciprocities are not processed through the National Registry submissions queue.

Page **59** of **89 06/06/2014** 

# **Certification Types**

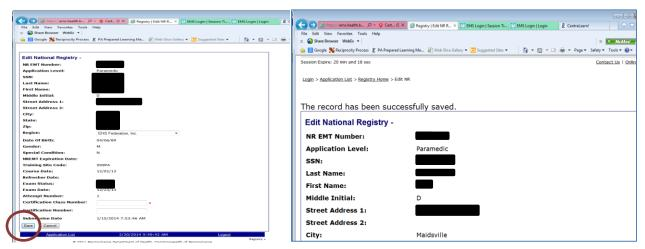
13	EMR Reciprocity
16	Paramedic Reciprocity
34	EMT Reciprocity (Only use for initial certifications)
37	EMT Reciprocity with exam
12	EMR reinstatement
32	EMT reinstatement with exam
71	EMT reinstatement
40	PHRN Reinstatement/Certification
66	Pre-Hospital Physician Extender (Still being tested)
46	Physician

# **Region Codes**

Bucks	10
Chester	11
Delaware	12
Eastern	02
EHS Federation	03
EMSI	04
EMMCO East	19
EMMCO West	18
Northeastern	05
LTS	07
Montgomery	13
Philadelphia	14
Seven Mountains	08
Southern Alleghenies	09
Susquehanna	15

Page **60** of **89 06/06/2014** 

Step 7, click on the Save as noted on the picture on the next page on the top left. Please note if you receive an error message DO NOT CLOSE YOUR WEB BROWSER, **CALL BEMS IMMEDIATELY**. If you cannot contact click on your back button or press on your "Backspace" button on the keyboard to go back to the previous screen. Remove the certification class number from the record and change the region to Bureau of Emergency Medical Services and click save. If you do not have the option to change the region, click on the save button. You will then see "The record has been successfully saved" appear at the top of the record as noted on the picture on the next page on the top right. This action will keep the record from processing and it will remain in your National Registry submissions queue.



Step 8, If the candidate has passed the record will then appear in your certifications queues. Before you print out certification materials go back and view the records to ensure that they have processed correctly.

Common errors that have been found are as follows;

- 1. The system will certify the individual but the status remains "Expired", the easy fix in this event is to change the status and annotate on the practitioners record that the NR submission processed incorrectly.
- 2. The system will certify the individual, the status is active but the issue and expiration dates did not change. You can change issue date but not the expiration date.
- 3. The system will certify the individual but the level will not change. This can resolved by changing the level and making a note on the record then click save.

Page 61 of 89 06/06/2014



#### REGIONAL EMS OFFICE STUDENT APPLICATION PROCESSING

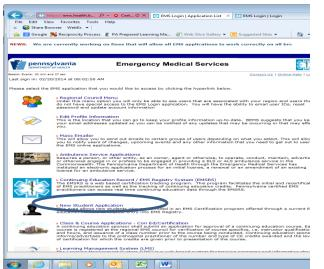
Step 1, go to the web page listed below and log in using your EMS Portal Log in and password. <a href="https://ems.health.state.pa.us/emsportal">https://ems.health.state.pa.us/emsportal</a> This page is known as the EMS Application page or EMS Portal.

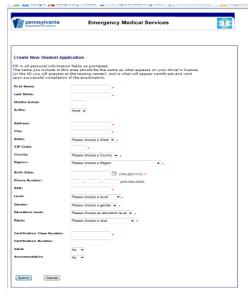
The fact Ver Transite Train, Help

| Transite Train, Help
| Transite Train, Help
| Transite Train, Help
| Transite Train, Help
| Transite Train, Help
| Transite Train, Help
| Transite Train, Help
| Transite Train, Help
| Transite Train, Help
| Transite Train, Help
| Transite Train, Help
| Transite Train, Help
| Transite Train, Help
| Transite Train, Help
| Transite Train, Help
| Transite Train, Help
| Transite Train, Help
| Transite Train, Help
| Transite Train, Help
| Transite Train, Help
| Transite Train, Help
| Transite Train, Help
| Transite Train, Help
| Transite Train, Help
| Transite Train, Help
| Transite Train, Help
| Transite Train, Help
| Transite Train, Help
| Transite Train, Help
| Transite Train, Help
| Transite Train, Help
| Transite Train, Help
| Transite Train, Help
| Trai

Step 2, Find "New Student Application" By clicking on this link you will enter the student application that can also be used for reciprocities. **This application is to be used in place of the dot form**. If you do not have the link for the student application

contact BEMS.



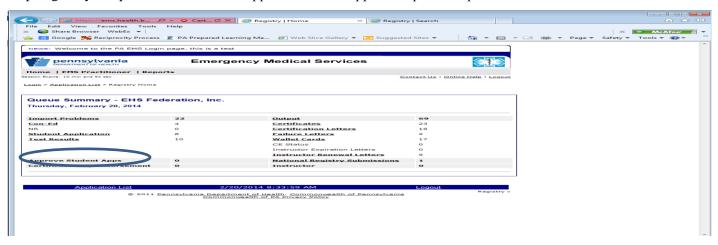


Step 3, Complete the form down to and including certification class number then click submit. Students should enter the code specific to the purpose of the application. Refer to the code chart in the student instructions. Regional council staff will enter the appropriate certification class code.

Page **62** of **89 06/06/2014** 

	I WILL STATE OF STREET AND STATE OF STATE
	.health.state.pa.us/EMSReg/Queue/EditStudentApp.aspx?id=NewStudi 🔎 🔻 🖺 💍
File Edit View Favor   Share Browser W	ites Tools Help
_	· · ·
🥦 📘 Google 🌇 Recipr	ocity Process 🞅 PA Prepared Learning Ma 🞒 Web Slice Gallery 🔻 🔼 Sugge
pennsylvania	Emergency Medical Services
Create New Student Appl	ication -
Fill in all personal information	ı fields as prompted.
or the ID you will present at	area should be the same as what appears on your driver's license the testing center), and is what will appear certificate and card
pon successful completion	of the examination.
First Name:	•
Last Name:	•
Middle Initial:	
Suffix:	None ▼
Address:	
City:	*
State:	*
ZIP Code:	Please choose a State ▼ •
County:	•
Region:	Please choose a County ▼ .
	Please choose a Region .
Birth Date:	■ (MM/DD/YYYY) *
Phone Number:	- (000-3000-3000)
SSN:	•
Level:	Please choose a level ▼
Gender:	Please choose a gender ▼ •
Education Level:	Please choose an education level ▼ •
Race:	Please choose a race ▼ *
Certification Class Number	
Valid:	
Valid: Accommodation	No ▼
Accommodation	No ▼
Submit	
<b>77)</b>   (2)    [5]	

Step 4, go to your queues and look for "Approve Student App" and open that queue.



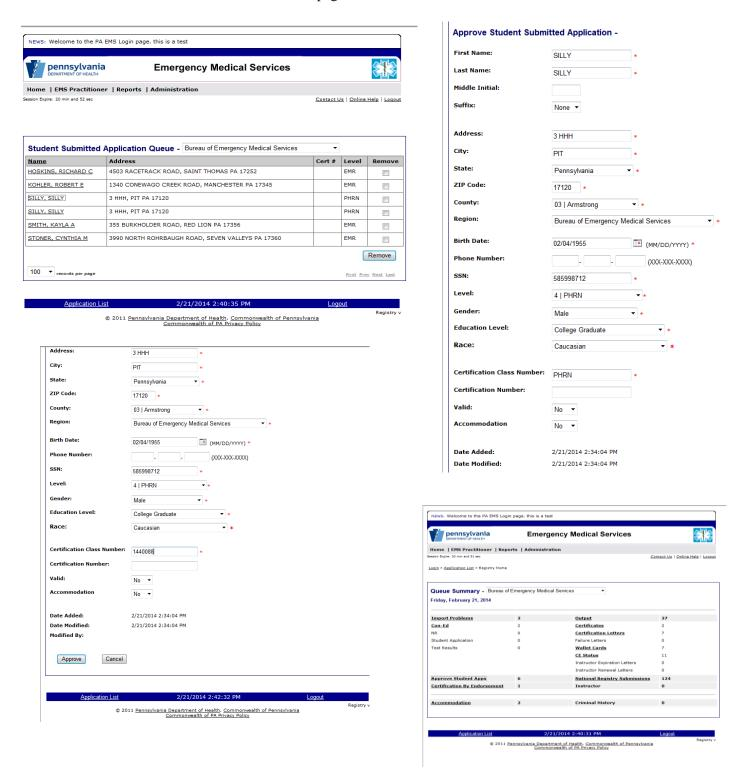
Step 5, view your student applications and open the first student application. Ensure everything is completed. \*\* Note a social security number that is already in the EMSRS or a Social Security Number with a prefix greater than 750 will not be accepted into the system. You will need to contact BEMS for processing.

Page **63** of **89 06/06/2014** 

Once you have received a National Registry submission with a level of Paramedic and training site code of 999PA for the given PHRN Student you can then then click on approve (IF YOU HAVE NOT ALREADY ENTERED THE

APPROPRIATE CERTIFICATION COURSE CODE, ENTER IT NOW) the Certification Class Number for example the PHRN with 14(two digit year) 40 and three digit region code then click approve.

The record will then appear in your endorsement queue. The 2 digit code following the year will be different for reciprocities and EMR transitions refer to the chart on the next page.



Page **64** of **89 06/06/2014** 

# **Certification Types**

Code	Level
13	EMR Reciprocity (Use for AA to EMR Transition)
16	Paramedic Reciprocity
34	EMT Reciprocity (Only use for initial certifications)
37	EMT Reciprocity with exam (Use for Reciprocity)
12	EMR reinstatement
32	EMT reinstatement with exam
71	EMT reinstatement
40	PHRN Reinstatement/Certification
66	PHPE
46	Physician
46	Medical Command Physician

# **Region Codes**

County	County Code
Bucks	10
Chester	11
Delaware	12
Eastern	02
EHS Federation	03
EMSI	04
EMMCO East	19
EMMCO West	18
Northeastern	05
LTS	07
Montgomery	13
Philadelphia	14
Seven Mountains	08
Southern Alleghenies	09
Susquehanna	15

Page **65** of **89 06/06/2014** 

# EMS PROVIDER CERTIFICATION APPLICATION



Emergency Medical Services
Provider Certification
Application

Bureau of Emergency Medical Services

(Pleaseprint legibly)

	Dareda or Env			SONAL INFOI	RMA'	TION	_	
Last Nam	e andrew Novien to			t Name		ldle Na	me S	Guffix (Jr., Sr., II, III)
								, , , , , ,
h	lailing Addres	S		City		S	tate	Zip Code
Home Tele	ephone Numb	er Wo	ork Telepho	ne Number		Email	Addre:	SS
( )			)					
B 1 1 1 1 1 1 1 1 1 1 1 1 1 1 1 1 1 1 1	11							
Date of Bi	πn:		Gende	<u> </u>			<u>Country</u>	y:
Harra war i h	ald or are you	ourrently bo	ldina sodior	rea estina an	or of t	ha follo	niáma ce	ertification levels?
□ Held	co Current			nce Attendant (			_	Requesting
n Held	n Current	-		ponder (EMR)		· ·		r Requesting
n Held	o Current			porner (EMT) hmic im (EMT)				r Requesting r Requesting
n Held	_ Current			fedical Technic:		<b>ርጥ</b> ለጥ ነ		r Requesting
n Held	Current	Paramedic		tear at rectum.	omr (2-	ا ۱۱۱۳		r Requesting
□ Held	n Current		• •	15 /DTM 174				
□ Held	o Current			Murse (PHRM) Extender (PHPE				Requesting
		_	_	•	4			Requesting
□ Held	□ Current	_	al EIMS Phys					Requesting
□ Held	_ Current	Uther						Requesting
	Mailing A	ddress		Cit	У		State	Zip Code
Telephone	Nimber			Dates Attend	led.			
( )	1441112421			Country				
EMS Educ	ational Institu	ite Enrolling	gin or Curr	ently Attendi	ng:			
	Mailing A	ddress		Cit	У		State	Zip Code
Telephone	Number			Country				
( )				Class Numb	ег			
EMS Certi	fications Prev	iously Held	l Or Cumem	tly Held In Otl	her S	tates:		
Provider L	_evel:	Cert No	umber:	State	2:	Ex	p Date:	
Provider L	.evel :	Cert N	ـــــــــــــــــــــــــــــــــــــ	State	:	Ex	p Date:	
Provider Level : Cert Number:		State	≥:	Ex	p Date :			
NREMT Le	evel:	Cert N	umber:			Ex	p Date:	
Copylofic	ument certific	ation card(s	) shall be a	ttached.				
Page 1 of 7								06.04.14

Page 66 of 89 06/06/2014

Name		<u> </u>			
Last	Fist		MI		
National Registry Certifi					-
	ast Gua		Marines	o Nav	<u> </u>
Most recent US Military Mailing Add	ress	Ī	äty	State	Zip Code
Telephone Number					
/ \		National B	egistry Certifi	cation #	
		110010110111	agion's comm	<u> </u>	
Have you ever been convicted of a crir	ne othe	rthan a sur	nmary or simi	lar offen	se?
□ No – Skip Section B	Access:	des Palabalation	gmentolguit, a plaat Dogosten (ARD) ort a pyenia a y bich you	10 00130	d a conviction . Include
SECTION	B - CRII	AINAL CON	VICTIONS		
Common Name of Offense &		)ate	State		County
Graiding (felonyor mlodemeanor, lifknown)	of Co	nviction	of Convictio	n ·	of Conviction
If you responded with a positive criminal hit certified copies of all of the following court or stamp on each document to verify that the The Police Criminal Complaint, including The Criminal Information or Indictricular	docume ne docum uding th nent	nts with the nents are ex e Affidavit o	County or the ( act copies of th f Probable Cau	Ölerkof ( Je origina se	Count's office seal
For juvenile cases, you may be required to to provide letters from probation/parole officenforcement officials, public officials, etc., community service.	cers, pa	st/present er	nployer(s), der	gy, docto	ors, warden, law
If you were convicted in a Federal court or a provide documents equivalent to those refe which you were convicted.	another ( renced i	courtinot par nisection B,	t of Pennsylvar as well as a co	nia's judi pylofithe	dial system, statute under
Background checks may be performed to villed a false statement or failed to identify disciplinary action may be initiated against action may impact upon any certification or Department.	all réleva you by t	ant condition he Departme	rs, your applica ent or a crimina	tion may Ljustice :	be denied or agency and that
Describe the circum stances surrounding the crime of the crime of the crime of the since your conuctivities are consistent to the passage of time since your conuctivities.	ve	•		j yourp e s	entiffmess to serve
as an EMS prouider.					

Page 2 of 7 06.04.14

Page **67** of **89 06/06/2014** 

Nam e				
	Læt	Fiet		MI
Whatare you de	olog to auold crim loa	l actiuity and to improve yours	e h?	
Do γοπ belleue	γοη will not be innoln	ed with in thre criminal actionly	? መነγ?	
Ale you on prob	ration/parole? o 1	Yes Dante of completion:	- N	lo
	tbi/Paiole Office r.	· <u>-</u>	Telephone	Nambe r.
City/County/Sta	rte of probation/parok	?	·	
Date of or piole	cted date or complet	bii ofprobatioi /parole?		
Were you pieut	o us ly ou probation/pa	IDE? o Yes o No		
Name of former	r Pilobatto N/Pailo le Or	Moe r.	Telephone	Namber:
Was countorde	re dico un se ling ciasso	es/eual@attowpart.ofyo@r.prot	ation/parole? 🗖	Yes 🗖 No (Tryes, complete be bw)
Type of court or	rde redisessions:			
A re γοι golig to	o con isellig uolin ta	rBy? o Yes o No(hfyes,	complete below)	
Type of uolasta	ry sessions:			
Name of Cours			Telephone	Number:
Date orprojecte	ed date of successful	completto a orccourse lag/clas	ses:	·

Fallure to supply the Burseu with complete and factual criminal history documentation and/or driving history record will result in a delay in evaluating and processing your documentation and therefore will delay your eligibility to participate in EWS confidence examinations.

Section C - Emergency Medical Services Vehicle Operator (EMSVO) Applicant Only:

If yes, attach your official state driving history record. If Pennsylvania resident, a driving history record can be

Within the past 4 years, has your driver's license been suspended or revoked? a Yes a No

https://www.dot3.state.pa.us/driver\_services/dllogin.jsp#top?20140106080749380=20140106080749380

Fallure to supply the Burson with complete and Serial estiminal history documentation and birds which people may result in the Department whing action is suspend or revoke your cordication as an EMS Provider.

#### Recipracity Canadaires:

Page 3 of 7

obtained on-line at:

All applicants for EMS conflication recipracity are required to submit proof of affiliation with a PA licensed EMS agency, criminal history documentation and a driving history record from currents at conditional incomplete applications will not be evaluated or processed. Applications withour proof of affiliation will have 180 days from the application date to provide documented proof of affiliation with a PA licensed EMS agency.

#### SECTION D - DISCIPLINARY ACTION DISCLOSURE

Haive you been cubject to diculplinary action or had a certification or licence or authority to practice any profession or occupation revoked, culopended or reichtoted? 🗆 Yell – No (if yell, provide circum latance licitate disciplinary action).

#### SECTIONE - SOCIAL SECURITY NUMBER DISCLOSURE

Pursuant to section (304.1(a) (2) of the Diomestic Relations Code, 23 Pa.C.S. § (304.1(a) (2), government agendes are required to collect the Social Security Number of an individual who has one on any application for a professional or occupational license or certification. Any imformation collected pursuant to this section shall be considerable except as permitted by law. The imformation collected may be used in obtaining a criminal history record check of you and it may be provided to, and used by, the Department of

06.04.14

Page 68 of 89 06/06/2014

Name	Læt	Fist		<del></del>	
		ri or domes il cretations sec , for administration of public		unpose of child and spousal su ns .	ppor l'embræmen l
occupational lice Identification acc Identification Ca	ense or certification lo pro ceptable to the Bureau	ouide an aliernale form of are an Individual's Perre Perreyluania Depariment	idenii ikailon in ileu k Kyluaria Driver's Lik	el applying for or renewing of a Social Security Number, ense Number or a Pennsyll ennDOT), Outofsiale driver	Allemate forms of lanta Non-Drivers
required to obtain and proutde you your paperwork	n your Sodal Securily Nu r Penn00T idenlii(callon	mber pursuani io 23 Pa.C number in order io oblain elues your Sodal Security	.8. § +30+.1(a) (2) . your Social Security	ecurity Number, he Departm The Department of Health will y Number. The Bureau of El DOT. Be aware that this will t	contact PennDOT 18 will notprocess
paperwork will be required to obtain Administration (S are not eligible :	e forwanded to the Burea n and proude to the Bure (SA) documentation show for one. If you are not t	su of BUS for processing. sau of BUS a Social Secul ving hallyou have applied	Prior to the expiral fly Number or you w for a Social Security fly Number, you ma	uer of SSN Verhication State ton of your initial certification (Mumber required to obtain from Mumber or a certification from by the required to obtain an in the diethis certification.	periodi, you will be the Sodial Security in the SSA thail you
	Name (as it ap	opears on card)	Social S	ecurity Number	
in let of a Soc	LaiSecurby Number, ia	am prouiding: a PA Drib	i Jers License – o P.	A Non-Driver's Identificatio	ı Caid
Name (as it	appears on card)	Address (as it app	ears on card)	Number	
Transportation, Pennsylvania D	Lauthorize the Pennoyl	vania Ceparbnento fira: the limited purpo ce ofo:	n op or fatton to retea	d by the Penn cylvania Depa rae my Boolal Beourty Numi b.C. B. § 4804.1(a) (2).	
	on commit a mbdemea	•	h, with intent to mi	slead a public servani in per	forming his ordidal
(1) (2)	_	statement which he does as on any writing which he		e; or , or otherwise lacking in authe	niidiy.
	n or pursuaanillo aa norm			äise slaiemeni which he does Med hal täise slaiemenis (	
	S	ECTION F - WAIVE	R AND SIGNA	TURE	
für her admowle functions i i für h punishable unde lawenfordemen application and a release informati release informati sanctions impos	hal the information prouid adge that I am on notice of er admowledge that I hat it the Pennsylvania Crime I, correctional ordicers, pre any other persons that inti- ion as allowed by law rela- ion related to my conutciked against me by the Dep	ed in this form is frue and of the fact that this informati ue read the above Notice a is Code. I authorize and this isentand pastlemployers, ghit have information per la sted to my condictions. I a ons if they require ido so, tartment I i may publish into	complete to the best convill be relied upoured an aware that it old harmless the Per courseling programs ining to my condicto gree to sign any wall trunderstand that it is small on o'll is action	si of my knowledge, information by a public official to perform itself is a public official to perform itself is a public official officially note, and anyone specifically note in (s). If our her authoritie these ers or authoritiallors from the lam denied certification of her and reasons for its decision of oes notiguarantee issuance of the second coes notices.	official herein are ith to contact the id on this entitles to se entitles to te disciplinary onlis web page
-	Printed Name		Signature	Dale	

Page **69** of **89 06/06/2014** 

06.04.14

Page 4 of 7

NameLast	Fist		
٧	/AIVER OF SOCIAL SECUR VERIFICATION STATI		
Certification Level:			
n First Responder/Amb	ulance Attendant (FR/AA)		
Emergency Medical			
<ul> <li>Emergency Medical</li> </ul>	Technician (EMT)		
-	y Medical Technician (AEMT	)	
n Paramedic (P)			
□ Pre-Hospital Register			
□ Pre-Hospital Physicia			
o Pre-Hospital EMS Ph	ysidan (PHP)		
o Other			
This is loverity that i do not have a socta	I securily number for the following reas	son(s):	

I verify that the statement made above is true and correct to the best of my knowledge, information, and belief. Tunderstand that false statements are made subject to the penalties of 18 Pa.C.S. § 4904 (relating to unsworm falsification to authorities) and may result in disciplinary action and/or criminal charges.

I also acknowledge that I will provide the Bureau with my Social Security Number or other acceptable form of identification (see application form, Section E) as soon as it is obtained. Further, I understand that I will not be permitted to renew my certification, including upgraded certifications, until I have submitted acceptable verification to the Bureau. I further understand that I must submit this information before the expiration of the time period of my initial certification, regardless of whether I upgraded my initial certification.

Signalus Dale

Page 5 of 7 06.04/14

Page 70 of 89 06/06/2014

Nam e		
Last	Fist	М



Bureau of Em ergency Medical Services

#### STUDENT RELEASE AND CONSENT FORM

#### RELEASE STATEMENT:

my permission to the Pennsylvania Department of Health and th my training records to: (1) The primary instructor of this course: ()	Privacy Action 1974 and the Buckley Amendment, liauthorize and give e Pennsylvania Regional BUS Coundt to release information concerning 2) the local BUS Educational his livile, it his course is being conducted tale agency (or other) authority to certify, regulate, and/or fund BUS
Applicant Signature	
Parent/Guardian Printed Name:	
Parent/Guardian Signature:	Date
PARENTAL PERMISSION FOR CERTIFICATION FOR CERTIFICATION BE COMPLETED BY A PARENTIGUARD WINDS APPLICANTS WI	
to participate in state recognized certification examin Institute	(Legal Name of Applicant) ations conducted by a P.A.Accredited BMS Educational
l unders land the Pennsylvania Department of Health is not author unders land my child may be exposed to imbolious diseases , and	oritied to prouide trauet, medical, or health insurance to students. Italso I physically stenuous ard/or hazardous endronments.
Parent/Guardian Printed Name:	
Parent/Guardian Signature:	Date

Page 6 of 7 06.04.14

Page **71** of **89 06/06/2014** 

Name		
Last	Fist	IJI I



Bureau of Emergency Medical Services

#### EMS AFFILIATION VERIFICATION (For PA Reciprocity ONLY)

Appiltant Legal Name:	Last1	our digits of SSN
1. PALICENSED EMS AGENCY VER	!IRCATION   Fobsemplated by the p	inopal d <sup>i</sup> local o <sup>†</sup> ingunalng EMS Agency)
	odrusus apporova/for employment Agency Amiliation identification r	or volummer affiliar on <u>shall be attached.</u> umber
Name:	County	
l ue nhy that the can didate named on the Pennsylvania EMS Provider Centification	s norm has been offered employme nand will be prouiding care with this	ntora uolunteer positton pending issuance of a s EMS Agency.
Signature:	Title:	Date:
Printed Name:	Day Telephone: ( Email Address:	
2. <u>PENNSYLVANIA ACCREDITED EF</u> appoved ve fyng maldule i episcental we'i o all co		<u>ERIFICATION (</u> The section <u>SHALL</u> be completed by the rayy)
ACCREDITED ALS EDUCATION		LS EDUCATIONAL INSTITUTE
Notional Accordision P   Uprity that the candidate named on this		and accredited Pennsylvania EMS Educational
institute. Signalure:	<del>-</del>	·
Printed Name:	Day Telephone (	
3. <u>MEDICAL DIRECTORVERIFICATI</u> ⇔ndebled)	ON I has section shall be completed by the	is software against consider the following s
luerily that the canditiate named on this Pennsylvania EMS Prouider Centification Director.	norm has metalllocal and state el north the Intentito Truction In the E	lgibility requirements in order to pursue NISA gency Program of which I am the Niedba i
We dical Director	-	
Signature:		te:
Printed Name:	Day Telephone (	_)
	Bma I Address:	<del></del>
4. APPLICANT SIGNATURE treder≪	Emal Address:	s correct to the best of my knowledge, and is

Page 7 of 7 06/04/14

Page **72** of **89** 06/06/2014

## FAQS FOR EMS PROVIDER CERTIFICATION APPLICATION

#### **Section A:**

#### **Demographics**

Enter your complete information in the line UNDER the title up through the email address.

• Gender: Enter Male/Female

• Country: Enter your country of birth

#### **Certification levels**

Please complete all that apply for held/current or requesting certification levels.

- Requesting is the level you are currently receiving education for or attempting to complete.
  - o EMS Instructors complete the OTHER line for certification in addition to your certification level
  - o Medical Command Physicians complete the OTHER line

#### **EMS Educational Institutes**

- Previously Attended: Is the school in which you received your EMS certification.
- Enrolling in or currently attending: The school you MAY be attending for a NEW or upgraded certification level.

#### **EMS Certifications Previously Held or Currently Held In Other States**

• These include all EMS certifications in PA and out of PA.

#### **Criminal History Initial Question**

AA to EMR transition candidates, **DO NOT** complete:

Have you ever been convicted of a crime other than a summary or similar offense?

### **Section B - Criminal Convictions**

AA to EMR transition candidates, **DO NOT** complete this entire section.

ALL other candidates **MUST** complete and submit the required documentation.

#### **Section C-EMSVO**

AA to EMR transition candidates, **<u>DO NOT</u>** complete this section.

All new students, reinstatement, reciprocities and persons attempting to become an EMSVO MUST complete.

## Section D - Disciplinary Action Disclosure

AA to EMR transition candidates, DO NOT complete this section

## Waiver of Social Security Number

Should be completed by

- Persons without a number
- Persons with student or work Visas that have not completed the citizenship process

#### **Student Release and Consent Form**

Should be completed by

- ALL New students that do NOT have an EMS certification
- ALL students that are attempting to upgrade their certification level

#### **Parental Permission**

Needs completed for all applicants who are least 16, but not yet 18 years of age.

#### **EMS Affiliation Verification**

Should be completed for PA Reciprocity ONLY

Page **73** of **89 06/06/2014** 



# Bureau of Emergency Medical Services CERTIFICATION RETEST MATRIX

PA EMS System Act 2009-37 – Aug. 18, 2009, P.L. 308, No. 37, § 8113 thru § 8120

### (Requirements for EMR, EMT, AEMT, P, PHRN, PHPE Candidates. PHP=Practical Only)

Effective 04/10/2014 First Exc	umination Attempt Within 1 Year After Training Program C	Completion Date Updated 04/06/14
UNSUCCESSFUL / FAILED ATTEMPT	PRACTICAL / PSYCHOMOTOR SKILLS EXAM Candidate Must Retest All-or-None Fashion	WRITTEN or COMPUTER BASED COGNITIVE EXAM  NREMT Mandatory 14 Day Wait Between Attempts
After 1st Attempt	Candidate coordinates with PA Regional EMS Council office of residence to schedule and repeat	Candidate registers with NREMT at <a href="www.nremt.org">www.nremt.org</a> and schedules exam date, time, and location with Pearson-Vue Testing Center at <a href="www.pearsonvue.com">www.pearsonvue.com</a> to repeat
After 2nd Attempt	specific unsuccessful skill(s)/Examination.	Computer Based Test (CBT) cognitive exam. Candidate also coordinates with PA Regional EMS Council office of residence for permission to test.
After 3rd Attempt	Candidate schedules and successfully completes a "hands-on" remedial course approved by the department * or repeats the EMS provider training program in its entirety. Candidate must take the entire psychomotor exam	Candidate schedules and successfully completes a refresher course approved by the department* or repeats the EMS provider training program in its entirety.
After 4th Attempt	Candidate coordinates with PA Regional EMS Council office of residence to schedule and repeat	Candidate registers with NREMT at <a href="www.nremt.org">www.nremt.org</a> and schedules exam date, time, and location with Pearson-Vue Testing Center at <a href="www.pearsonvue.com">www.pearsonvue.com</a> to repeat
After 5th Attempt	specific unsuccessful skill(s)/Examination.	Computer Based Test (CBT) cognitive exam. Candidate also coordinates with PA Regional EMS Council office of residence for permission to test.
After 6th Attempt Candidate receives no credit for previous successful examinations.	Candidate must re-register for and successfully repeat the EMS provider training program in its entirety, with a PA (BLS) or CAAHEP (ALS) Accredited EMS Educational Institute.	Candidate must re-register for and successfully repeat the EMS provider training program in its entirety, with a PA (BLS) or CAAHEP (ALS) Accredited EMS Educational Institute.
All examination attem	pts must occur within two (2) years from initial EN	MS provider training program completion date.

*Department approved	"Hands-on" Remediation Instructed By:	Refresher Course(s):
"hands-on" remediation and refresher courses may be offered at the appropriate EMS provider level by any of the following   Candidates must be updated to new standard changes, if any, prior to re-examination.	<ul> <li>PA EMS agency medical director of a licensed PA EMS agency         -OR-</li> <li>PA certified pre-hospital emergency medical services physician of a licensed PA EMS agency         -OR-</li> <li>PA recognized EMS Instructor-Trainer         -OR-</li> <li>PA certified EMS Instructor</li> </ul>	National EMS Education Standards appropriate EMS provider level refresher course or training program, by a Pennsylvania (BLS) Accredited or CAAHEP (ALS) Accredited EMS Educational Institute, or one that is actively seeking CAAHEP Accreditation and currently holds a valid Letter of Review (LOR) Status. To verify CAAHEP Accreditation = <a href="https://www.caahep.org">www.caahep.org</a> Emergency Medical Technician - Paramedic State: (Pennsylvania) Search in: Accredited and Letter of Review Degree/Credential: (All categories & Search).

Page **74** of **89 06/06/2014** 



# PA RECOGNIZED UPDATES & TRANSITIONS 01/22/2014

CERTIFICATION LEVEL	PA DOH COURSE #	COURSE TITLE	COURSE OWNER	APPROVAL BASIS	FORMAT	CREDIT HOURS M/T O
First Responder (FR)	006372	High-Functioning CPR Team: Science Lecture	PA DOH	PA Protocol Update (REQUIRED)	Online LMS (Free of Charge) www.paprepared.net	1.5 0.0
То	006565	First Responder to EMR Transition Program	PA DOH	PA Update	Online LMS (Free of Charge) www.paprepared.net	1.0 0.0
Emergency Medical Responder (EMR) 006906	006906	Cardio Cerebral Resuscitation	PA DOH	PA Update (Suggested)	Online LMS (Free of Charge) www.paprepared.net	0.5 0.0
	006372	High-Functioning CPR Team: Science Lecture	PA DOH	PA Protocol Update (REQUIRED)	Online LMS (Free of Charge) www.paprepared.net	1.5 0.0
	006400	EMT Transition Course; Bridging Gap to New Ed Standards	Emergency Training Associates, Inc.	National Education Standards	Classroom (Fee Assessed) www.emergencytraining.pro	28.0 5.0
	006401	EMT Transition Course: Bridging Gap to New Ed Standards Online Course	Emergency Training Associates, Inc.	National Education Standards	Online (Fee Assessed) www.emergencytraining.pro	28.0 7.0
Emergency Medical Technician- Basic (EMT-B)	006402	EMT-B to EMT Transition Course	Emergency Training Associates, Inc.	PA Update	Online (Fee Assessed) www.emergencytraining.pro	13.0 3.0
То	007227	EMT-B to EMT Transition Course	Chester County EMS Training Institute	PA Update	Classroom (Fee Assessed) (610) 496-8315	18.0 6.0
Emergency Medical Technician (EMT)	006452	EMT-B to EMT Transition Course Online Course	Emergency Training Associates, Inc	Fulfills NREMT Requirement	Online (Fee Assessed) www.emergencytraining.pro	24.0 2.0
	006906	Cardio Cerebral Resuscitation	PA DOH	PA Update (Suggested)	Online LMS (Free of Charge) www.paprepared.net	0.5 0.0
	006920	EMT-B to EMT Transition Course	Distance CME	Fulfills NREMT Requirement	Online (Fee Assessed) www.distancecme.com	24.0 0.0
	007125	EMT-B to EMT Transition	Emerge Public Safety LLC	Fulfills NREMT Requirement	Classroom (Fee Assessed) www.emergpublicsafety.com	24.0 0.0
	007199	EMT Basic to EMT Transition Course	FISDAP	Fulfills NREMT Requirement	Online (Fee Assessed) www.fisdap.net	15.5 9.0

Page **75** of **89 06/06/2014** 

CERTIFICATION LEVEL	PA DOH COURSE #	COURSE TITLE	COURSE OWNER	APPROVAL BASIS	FORMAT	н	EDIT DURS T O
	006372	High-Functioning CPR Team: Science Lecture	PA DOH	PA Protocol Update (Required)	Online LMS (Free of Charge) www.paprepared.net	1.5	0.0
	006554	NREMT-P to NRP Bridge Program	Distance CME	Fulfills NREMT Requirement With 48hr Refresh	Online (Fee Assessed) www.distancecme.com	48.0	0.0
	006568	EMT-P to Paramedic NREMT Refresher	PA DOH	Fulfills NREMT Requirement	Classroom (Free of Charge) (Template)	48.0	2.0
	006906	Cardio Cerebral Resuscitation	PA DOH	PA Update (Suggested)	Online LMS (Free of Charge) www.paprepared.net	0.5	0.0
Emergency Medical Technician-Paramedic (EMT-P)	007174	FISDAP Paramedic Transition Course	FISDAP	Fulfills NREMT Requirement	Online (Fee Assessed) www.fisdap.net	11.5	10.5
To Paramedic (P)	007175	PA EMT-P to P Transition Module A	PA DOH	PA Update	Online LMS (Free of Charge)  www.paprepared.net (Available soon)	2.5	0.0
(Acceptable for PHRN's)	007176	PA EMT-P to P Transition Module B	PA DOH	PA Update	Online LMS (Free of Charge)  www.paprepared.net (Available soon)	2.0.	0.0
	007177	PA EMT-P to P Transition Module C	PA DOH	PA Update	Online LMS (Free of Charge) www.paprepared.net	2.5	0.0
	007178	PA EMT-P to P Transition Module D	PA DOH	PA Update	Online LMS (Free of Charge) www.paprepared.net	3.5	0.0
	007228	EMT-P to NRP Transition and refresher	SafeTec Training Services	Fulfills NREMT Requirement	Classroom (Proprietary) www.safetectraining.com	26.0	0.0

Page **76** of **89 06/06/2014** 

CERTIFICATION LEVEL	PA DOH COURSE #	COURSE TITLE	COURSE OWNER	APPROVAL BASIS	FORMAT	Н	REDIT OURS T O
	004705	NAEMSE Instructor Course	National Assoc of EMS Educators	National Guidelines for Educating EMS Instr.'s	Online (Fee Assessed) www.naemse.org	0.0	40.0
EMS Instructor Courses	MS Instructor Courses  006367 EMS Instructor Upo 2012		Philadelphia Fire Dept	National Education Standards	Classroom (Public Domain) Material Available (215) 685-4219	0.0	4.0
	006446	EMS Evaluator 2012 Update	Brady Publishing	National Education Standards	Classroom (Proprietary) (201) 236-6807	0.0	2.5
EMS Evaluator/Examiner Cours	006652	2013 EMS Evaluator Update: NREMT BLS Psychomotor Skills Review	(Philadelphia EMS)	National Registry of EMT's Guideline	Classroom (Public Domain Free of Charge) Materials Available (215) 685-4219	0.0	2.0
EMS Physician Courses	006566	EMS Agency Medical Director Course	Critical Illness Trauma Foundation	PA Requirement For those who have not completed either an EMS Fellowship  Or  NAEMSP 3 day or 1 day course. Others case by case basis.	Online (Free of Charge until 07/15/2014)  www.medicaldirectoronline.org	0.0	2.0
	006660	Pennsylvania Physician Command Course	PA DOH	PA Requirement for new Physicians and Out of State Transfers	Online LMS (Free of Charge) www.paprepared.net Group: PA EMS Physicians		

**Note:** Pennsylvania Department of health highly suggests but does not specifically require a formal transition course at any EMS provider certification level. Transitions may occur through the EMS agency medical director responsible for competency verification relevant to all individual EMS providers certification level.

In addition to the Learning Management System (LMS) EMS online related courses offered free-of-charge through the Pennsylvania Department of Health, the Continuing Education Coordinating Board for Emergency Medical Services (CECBEMS) recognized courses will be accepted by the Pennsylvania Department of Health as of January 01, 2014, in addition to preapproved third-party vendor related educational topics. Most online continuing education vendors assess a fee for their services.

Continuing Education Units may be secured via Pennsylvania recognized third-party vendors through online, video DVD, CD-ROM, magazines, etc.

Page 77 of 89 06/06/2014

# SUPPLIES AND EQUIPMENT INSPECTION FORM



# **EMS Educational Institute Accreditation Equipment & Supplies Inspection Form**

EMS Educatio	nal Institute Legal Nar	me			Date Inspected / Re-Inspected
County of Training Institute	PA Accreditation # / C	CAAHEP Accred	litation #	Region # Inspected/	Re-Inspected By
Types of programs Conducted	<b>l:</b> ☐ EMR	☐ EMT	☐ AEMT	Paramedic	
	BLS ONLY	ALS ONLY	ALS and	BLS	
The following equipment is based Multiple courses being held simult					is 6:1, unless otherwise indicated.
specific date, time and location, an	d agreed upon to initially a 20 students must have a	become and con all appropriate eq	tinue as per u quipment/supp	plated requirements as an plies on-site for the particular.	n EMS Educational Institute. cular session that is being covered on a
and practice may not be necessary, in order to better prepare them for	illable in adequate numb hile as many manikins (o this will assure that all st their upcoming psychom	ers to assure on-gor quantity of cer students have an notor examination	going student tain equipment adequate opp In and more in	practice of items already nt/supplies) that were initi ortunity to continually pra aportantly for serving in the	covered, in addition to the current ially required for sufficient exposure actice what they have already learned he field.
4. Spot inspections can and will oc proactively assure proper instruction				Institute and/or satellite si	ites when and where decided to
					t the psychomotor skills for that level nedic programs. ALL other equipment
List edited 3.	/25/2014				

Page **78** of **89 06/06/2014** 

Airway/Breathing					
Equipment Item	Required Quantity	# of Excellent Units	# of Good Units	# of Fair Units	Comments:
Advanced Airway Adjuncts:					
Airway/ (King LT,LMA, etc) supraglottic	2				
Airway/esophageal (2.5 mm to 9.0 mm)	1				
Cricothyrotomy Kit	2				1:24 students
Cricothyrotomy O2 Delivery System	1				1:24 students
Gastric decompression-NG tube	1				1:24 students
Intubation Roll or Kit: There should be 2 intubation re	lls or kits with ed	ach of the items	listed below.		
Intubation Roll or Kit	2				
Glidescope/ T-MAC device or Similar (not required but note if available)					1:24 students
Laryngoscope Handle	2				
blades for Adult and Pediatric, both Miller and Mac	Sufficient				
variety cuffed/uncuffed ET tubes	Sufficient				
10 cc syringe	1				
Adult/Pediatric Stylets	1				
Adult/Pediatric McGill Forceps	1				
ET Tube Holder/ Commercial	2				
1" Tape	2				
KY Jelly Type lubricant	Sufficient				
Silicone lubricant	2				
Oxygen Delivery Equipment:					
Oral Airway Kit sizes 0 through 5	4				
Nasal Airway Kit at least 1 -16-24 fr and 1 26-34 fr.	2				
esophageal-trachea airway (all sizes)	2				
Multi-Lumen Airway ( all sizes)	2				
O2 Case or bag	4				
Non-Rebreather Mask (adult and peds)	4				
Venturi mask and Tracheostomy mask	2				
Nasal Cannula (adult and peds)	4				
O2 Tubing	4				
Adult Bag Valve Mask	4				
Child/Infant Bag Valve Mask	4				1:12 student ratio
O2 Bottles (filled) (size "D" or "E")	4				
O2 Regulator (capable of 25Lpm or >) and 50 psi connector	4				
O2 Regulator Demand Valve	1				
Flow-restricted Demand Valve	1				
O2 Keys, Spare "o" rings ( non-sparking wrench)	Sufficient				

Page **79** of **89 06/06/2014** 

		1	ı	1	
Pocket Mask (w/One way valve & O2)	4				
O2 Humidifier	1				1:24 student ratio
sterile water of Normal saline for the humidifier	1				
CPAP/BiPAP unit (mandatory for ALS Inst)	1				1:24 student ratio
CPAP/BiPAP circuits with various size masks	1				
Suction Equipment:					
Battery Operated Suction Unit/ capable of 300 mm/hg in 4		T			1:12 student ratio
sec.	2				
Charger for suction unit	2				1:12 student ratio
Suction Catheter Rigid Tip Suction Catheter French Tip ( must have sizes 6 through	2				1:12 student ratio
16)	2				1:12 student ratio
Meconium Aspirator	1				1:12 student ratio
Suction Tubing/ wide bore	2				1:12 student ratio
V-Vac, Bulb Syringe, Other non-powered suction device	1				1:12 student ratio
Other equipment:		1	•	-	
Positive Pressure ventilation					
Automated Transport Ventilator Unit	1				1:12 student ratio
Manually-Triggered Ventilator	1				1:12 student ratio
Chest Decompression Kit	1				1:12 student ratio
Chest tube kit (for assist only and gravity devices)	1				1:12 student ratio
		Card	liac		
Equipment Item	Required Quantity	# of Excellent Units	# of Good Units	# of Fair Units	Comments:
Cardiac Monitor Defibrillator *( 12 lead capable)/synchronized cardioversion)	1				1:12 student ratio
Automatic External Defibrillator **	1				
Pacing/Rhythm Generator	1				1:12 student ratio
End Tidal CO2 monitoring Capnography	1				1:24 student ratio
continuous waveform	1				1:12 student ratio
Thrombolytic/fibrinolytic initiation/ monitoring	1				1:24 student ratio

<sup>\*-</sup> The cardiac monitor should have paddles or be hands off in nature. It should be capable of doing external pacing, cardioversion, and monitor a minimum of 3 leads. (preferable 12 lead capable) There should be defibrillator pads, monitoring electrodes, paper and spare batteries in sufficient quantity and quality to provide a quality educational experience for the student. Can be monophasic or biphasic. There should be a central battery recharging system accessible at all times.

Page **80** of **89 06/06/2014** 

<sup>\*\*-</sup> The AED should be either live or placebo in nature. If "live", it should have a training mode or a method of diffusing energy safely for training purposes (in accordance with manufacturers' recommendations. In accordance with PA DOH Policies, all AED's should be 2010 AHA Compliant OR the most recent approved version.

D	4 •	4	Δ.		4
Pο	tiαr	t /	Asses	cmai	nt
1 4	LULLI	1 L Z	10000	ome.	41 L

BP Cuff (manual) can have NIBP additional Stethoscope Dual "training" Stethoscope Pen Lights Unsterile dressings (3x3 or 4x4) Sterile dressings (4x4, 8x10) Lg. Trauma and Burn Dressings Roller gauze or Kling (2" - 6") Occlusive dressing	4 1 1 2 1 Sufficient Sufficient Sufficient Sufficient Sufficient	n each of the ite	ms listed below.		
Stethoscope Dual "training" Stethoscope Pen Lights Unsterile dressings (3x3 or 4x4) Sterile dressings (4x4, 8x10) Lg. Trauma and Burn Dressings Roller gauze or Kling (2" - 6") Occlusive dressing	1 2 1 Sufficient Sufficient Sufficient				
Stethoscope Dual "training" Stethoscope Pen Lights Unsterile dressings (3x3 or 4x4) Sterile dressings (4x4, 8x10) Lg. Trauma and Burn Dressings Roller gauze or Kling (2" - 6") Occlusive dressing	2 1 Sufficient Sufficient Sufficient				
Dual "training" Stethoscope  Pen Lights  Unsterile dressings (3x3 or 4x4)  Sterile dressings (4x4, 8x10)  Lg. Trauma and Burn Dressings  Roller gauze or Kling (2" - 6")  Occlusive dressing	2 1 Sufficient Sufficient Sufficient				
Pen Lights Unsterile dressings (3x3 or 4x4) Sterile dressings (4x4, 8x10) Lg. Trauma and Burn Dressings Roller gauze or Kling (2" - 6") Occlusive dressing	1 Sufficient Sufficient Sufficient				
Unsterile dressings (3x3 or 4x4)  Sterile dressings (4x4, 8x10)  Lg. Trauma and Burn Dressings  Roller gauze or Kling (2" - 6")  Occlusive dressing	Sufficient Sufficient Sufficient				
Sterile dressings (4x4, 8x10)  Lg. Trauma and Burn Dressings  Roller gauze or Kling (2" - 6")  Occlusive dressing	Sufficient Sufficient				
Lg. Trauma and Burn Dressings Roller gauze or Kling (2" - 6") Occlusive dressing	Sufficient				
Roller gauze or Kling (2" - 6") Occlusive dressing	1				
Occlusive dressing	Sufficient 1			I.	
	1				
Pen and Documentation pad	1				
Scissors (Trauma or Bandage)	1				
Oral Glucose (single use tube)	1				
Blood Glucose monitoring equipment	1				
Cold Packs	1				
Hot Packs	1				
Alcohol preps (25 packets)	1				
KY Jelly/ water soluble lubricant	1				
Tongue blades	1				
Adhesive tape (1" - 2")	Sufficient				
Triangular Bandages (cravats)	4				
Thermometer	1				1:12 student ratio
pulse oximeter (CO capable optional)	1				
commercial tourniquet	1				1:12 student ratio
Morgan Lens/ eye irrigation	1				1:12 student ratio

\* - Each bag or carrying case should include the items listed below. Each item should be in good working order and of sufficient quality to be used in field work. There will be a total of 4 bags containing each of the items listed below.

Equipment Item	Required Quantity	# of Excellent Units	# of Good Units	# of Fair Units	Comments:
		Cinto			

Adult Intubation Manikin	2	
Infant Intubation Manikin	2	
Adult CPR (Torso or Full Manikin) (should have a manikin that can receive a defibrillation)	2	should comply with recommendations 1:12 students
Child CPR (Torso or Full Manikin)	2	should comply with recommendations 1:24 students
	2	should comply with recommendations 1:12 students
Infant CPR Defibrillation Skin *	2	1.12 students
	2	
IV Arm	2	124 / 124
Obstetrical simulator	1	1:24 students
Chest Decompression simulator	1	1:24 students
Cricothyrotomy simulator	1	1:24 students
Combination (Code/Trauma)	1	
IO Manikin (or other resource)	1	
Additional: (list below)		
Dual "training" Stethoscope	2	
Bottle of Nitroglycerin placebo **	4	
Nitroglycerin Spray placebo **	4	
Unit dose Auto - Injector Pen(s) simulator placebo **(for peer and self-administration)	4	
Inhaler placebo **	4	
Oral Glucose (for demonstration)	1	
Aspirin placebo	1	
Football Helmet	1	1:24 students
Motorcycle or Bicycle Helmet	1	1:24 students
Moulage Kit w/ Supplies	1	
Placebo Drug Kit **	1	
indwelling catheters and implanted central IV port access	1	
Mechanical CPR device (optional)	1	
* Defibrillation skin should be compatible with the Adult CPF Manikin and in good working order. Or a mankin that can receive a defibrillation. A High Fidelity Simulator can be in place, however a separate simulator must be available for any skill that the High Fidelity simulator cannot perform)		
** Medication Placebo's should be clearly marked as not bein intended for actual medication. The use of candy or breath freshener is encouraged to ensure safe handling. All appropriate precautions should be taken to ensure that no medication is actually capable of being delivered inadvertently.	gg	

Page **82** of **89 06/06/2014** 

Equipment Item	Required Quantity	# of Excellent Units	# of Good Units	# of Fair Units	Comments:
Obstetrical Kits - disposable					
	4				
Skeleton	1				1:24 student ratio
Anatomical Charts or models (can be met with skeleton or slides as well)	1 set				1:24 student ratio
TV and VCR/ DVD/ computer/ CD	1				
Overhead and slide projectors/ LCD	1				
Writing board surface( chalk, white or Smart-Board)	1				
Videotapes/Films/Slides/ DVD and PowerPoint or CD	Sufficient				
Other media adjuncts (describe type and number)	Sufficient				1:24 student ratio
Vehicle Rescue Tool Set( can be an agreement/ loaner)	1				1:24 student ratio
Stair Chair	1				1:24 student ratio
Orthopedic Stretcher	1				1:24 student ratio
Reeves Stretcher	1				1:24 student ratio
Wheeled Stretcher	1				1:24 student ratio
Burn Sheets	Sufficient				1:24 student ratio
Patient Care Reports/ or electronic based demo	Sufficient				1:24 student ratio
Length based pediatric tape approved by the DOH.	1				1:24 student ratio
Intranasal training supplies	1				1:24 student ratio
Emergency Response Guidebook	Sufficient				
triage tags or system	1				1:24 student ratio

<sup>\*</sup> OB Kits should be commercially made and in good working order. Items such as cord clamps and ties should be in good working order (i.e., Not clamped shut).

# Immobilization

Equipment Item	Required Quantity	# of Excellent Units	# of Good Units	# of Fair Units	Comments:
Long Spine Board ( Plastic)	4				
Short Spine board (KED /vest Type) can be any manufacture	2				
Blankets (wool or cotton)	8				
Pillows	2				
Cervical Immobilization Devices ( disposable and reusable)	4				
9' Straps (or 4 sets of spider straps)	16				
Hare Traction type Splint (Adult)	2				
Sager traction type splint	1				

Page **83** of **89 06/06/2014** 

Adult PASG -optional (for splinting only)	2				
Pediatric PASG -optional (for splinting only)	1				
Pneumatic Splints (Air or Vacuum)	2 sets				1:24 students
Rigid Splints (Board or Frac-Pak)	2 sets				1:24 students
SAM Splints	8				
Cervical Collars (size ranges) can be adjustable	4 sets				must be sized for all body types
Equipment Item	Required Quantity	# of Excellent Units	# of Good Units	# of Fair Units	Comments:
Winged Infusion needles	Sufficient				
Catheter-Over needles and needless systems	Sufficient				
IV Prep Kits	Sufficient				
IV Administration Sets (10 gtt,15 gtt and 60 gtt)	Sufficient				
IV Solutions (Variety of sizes and types)	Sufficient				
Syringes (variety of sizes)	Sufficient				
Syringes (1cc TB type)	Sufficient				
Sterile Saline or Water	Sufficient				
Medications (various)	Sufficient				medications must be aligned with current National Education Standards for cert level and PA protocols
Vacutainer tubes/connector	Sufficient				
Vacutainer Needles (variety)	Sufficient				must be able to perform IM, IV and IO administration
Plastic Biohazard Containers	Sufficient				
Tourniquets-disposable	Sufficient				
Band-Aids	Sufficient				
Alcohol Preps/ skin cleaning	Sufficient				
IV Site Preps	Sufficient				
Arm Boards	2				
IV Site Holders	Sufficient			-	
Nebulizer Unit with Saline Solution	1				
Hot Packs	Sufficient		1	-	
Cold Packs	Sufficient		1	-	
IO, with/ without drill trainer, needles and bone(s)	1		1	-	
medication auto injector both self/peer and patients own	1		1		
implanted and indwelling catheters (access only)	1		1		
Electronic Glucose meter and monitoring equipment	Sufficient				
assist in chest tube insertion	2				

Page **84** of **89 06/06/2014** 

IV pump	1				1:24 students to demonstrate medication admin.
NOTE medications available must for all types and routes of administration					
	BSI				
Equipment Item	Required Quantity	# of Excellent Units	# of Good Units	# of Fair Units	Comments:
Latex Gloves (small, medium, large and x-large) and Non-Latex	Sufficient				
BSI Kits *	4				
HEPA Mask/ N95	2				
Surgical Masks	1 Box				
Eye protection	1				
Hand sanitizer	Sufficient				
PPE for Rescue Operations ( a minimum of demonstration set)	1				1:24 Students
(work gloves, eye protection, helmet)					
* - BSI Kits should be commercially made and sufficiently stocked. Should be of a qu	ality sufficient fo	or field work.			
Listing of any additional equipment/ supplies not previously listed					

Page **85** of **89 06/06/2014** 



# **COGNITIVE (Written) EXAMINATION SELECTION**

Select your level of course completion, upgrade, or renewal from the matrix to choose the appropriate examination.

First exam attempt must be within one (1) year after the training program completion date. All attempts must be completed within two (2) years of training program completion date. (EMS System Act 1023.21 Part 4c1) Successfully completed exams are valid for one (1) year.

To register for an exam, first go to www.nremt.org. Then to schedule the date, time, and location for an exam go to <a href="www.pearsonvue.com">www.pearsonvue.com</a>.

Applicants are responsible for all requirements, costs, and fees associated with the exam(s). All PA Regional EMS Council Educational Coordinators are considered "State Officials or approved agents" by the PA Department of Health, Bureau of EMS for National Registry of Emergency Medical Technicians (NREMT) examination verification purposes. Please contact your local (EMS Educational Institute?)PA Regional EMS Council in the event of any questions or a need for examination verifications.

Items in parentheses below indicate certification(s) issued to successful candidates as per this matrix.

EMS CANDIDATE/EMS PROVIDER LEVEL	BETWEEN 16-18 YEARS OF AGE INITIAL EXAM	BETWEEN 16- 18 YEARS OF AGE ATTEMPTS AFTER THE INITIAL EXAM	18+ YEARS OF AGE INITIAL EXAM	18+ YEARS OF AGE ATTEMPTS AFTER THE INITIAL EXAM *	18+ NREMT RECERTIFICATION BY EXAMINATION**	LAPSE OF REGISTRATION (RENEWALS)***
Emergency Medical Responder (EMR)	EMR (NREMT & PA certification)	EMR (NREMT & PA certification)	EMR (NREMT & PA certification)	EMR (NREMT & PA certification)	EMR (NREMT & PA certification )	Assessment - EMR (PA certification)
Emergency Medical Technician (EMT)	Assessment - EMT (PA certification)	Assessment - EMT (PA certification)	EMT (NREMT & PA certification)	EMT (NREMT & PA certification)	EMT (NREMT & PA certification)	Assessment - EMT (PA Certification)
Advanced Emergency Medical Technician (AEMT)			Advanced EMT (NREMT & PA certification)	Advanced EMT (NREMT & PA certification)	Advanced EMT (NREMT & PA certification)	Assessment - AEMT (PA certification)
Paramedic (P)			Paramedic (NREMT & PA certification)	Paramedic (NREMT & PA certification)	Paramedic (NREMT & PA certification)	Assessment - Paramedic (PA certification)
Prehospital RN (PHRN)			Assessment - Paramedic (PA PHRN certification)	Assessment - Paramedic (PA PHRN certification)		Assessment - Paramedic (PA PHRN certification)
Prehospital Physician Extender (PHPE)			Assessment - Paramedic (PA PHPE certification)	Assessment - Paramedic (PA PHPE certification)		Assessment - Paramedic (PA PHPE certification)
Prehospital Physician (PHP)			BLS Psychomotor Exam ONLY (PA PHP certification)	BLS Psychomotor Exam ONLY (PA PHP certification)		BLS Psychomotor Exam ONLY (PA PHP certification)

<sup>\*</sup> If you must attempt the examination multiple times, please follow the PA DOH Bureau of EMS Certification/Retest Matrix.

(Continued on next page)

Page 86 of 89 06/06/2014

<sup>\*\*</sup> Recertification by examination requires both the cognitive (written) and psychomotor (practical) examination, except for PHP certification. All continuing education including core requirements MUST be complete and up to date.

<sup>\*\*\*</sup>Lapse of registration (renewals/reinstatements), must follow the PA DOH Bureau of EM Certification/Retest Matrix. All continuing education including core requirements MUST be complete and up to date.

If at any level, you are required to have a psychomotor exam, please contact your regional EMS Council.

Individuals who currently have only PA certification and are interested in pursuing National Registry certification; must follow the National Registry process for that specific provider level.

**NOTE:** Individuals seeking National Registry of Emergency Medical Technicians (NREMT) certification at any level must assure that they meet the requirements of the NREMT in order to gain maintain or regain their NREMT credentials. NREMT requirements may differ somewhat from the Pennsylvania Department of Health certification requirements.

Page 87 of 89 06/06/2014

EMSVO Certification Matrix								
PA Certified EMS Provider	Initial Certification	Registration Continuing Education	Additional Notes					
Emergency Medical Services Vehicle Operator (EMSVO)	Completes an application.  Is 18 years of age or older.	3 year registration 1 hour per year (3 hours / registration period)	No continuing education requirements exists for the EMSVO that is only affiliated with a Quick Response Service (QRS)					
Emergency Medical Responder (EMR)	Has a current driver's license.  Is not addicted to alcohol or drugs.	3 year registration 1 hour per year (3 hours / registration period)	Transition for operators of ground ambulances and squad vehicles. A person who drove an ambulance or squad vehicle prior to April 10, 2014, and who satisfies					
Emergency Medical Technician (EMT)	Is free from physical or mental defect or disease that may impair the person's ability to drive a ground EMS vehicle.  Has successfully completed an emergency vehicle operator's course of	3 year registration 1 hour per year (3 hours / registration period)	the certification requirements under PA Code § 1023.22 (b), may serve as an EMSVO until July 9, 2014, without having secured a certification as an EMSVO.					
Advanced Emergency Medical Technician (AEMT)	instruction approved by the Department.  Has not:	2 year registration 1 hour per year (2 hours / registration period)	Documented proof of completion of a Pennsylvania Department of Health approved Emergency Vehicle Operator Course (EVOC)					
Paramedic (P)	Been convicted within the last 4 years prior to the date of application of driving under the influence of alcohol or drugs.  Within the last 2 years prior to the date	2 year registration 1 hour per year (2 hours / registration period)	<ul> <li>Copy of original course completion certificate OR</li> <li>Recorded on Provider</li> </ul>					
Prehospital Registered Nurse (PHRN)	Within the last 2 years prior to the date of application been convicted of reckless driving or had a driver's license suspended due to use of drugs or alcohol or a moving traffic violation.	2 year registration 1 hour per year (2 hours / registration period)	Continuing Education Record in Pennsylvania Emergency Medical Services Registry System (EMSRS) OR					
PreHospital Physician Extender (PHPE)	Has successfully completed an EVOC following a disqualification from certification under paragraph (7), regardless of whether the person successfully completed the course	2 year registration 1 hour per year (2 hours / registration period)	<ul> <li>EMS Education Institute         Course Roster OR         Approved EMS Agency         Licensing Application     </li> </ul>					
PreHospital Physician (PHP)	previously.	2 year registration 1 hour per year (2 hours / registration period)	Personnel Roster					

Page 88 of 89 06/06/2014

I certify that the people identified on this form are affiliated with this agency and the information contained on this form is true and correct to the best of my knowledge

Printed Name_			
Title	Signatu	re Date:	Page OF

Page **89** of **89**